




Floor Plans – Tower 1





ADDRESS RESIDENCES ΖΑΒΕΕΙ

DIFC Views

TOWER 1 2 BEDROOM

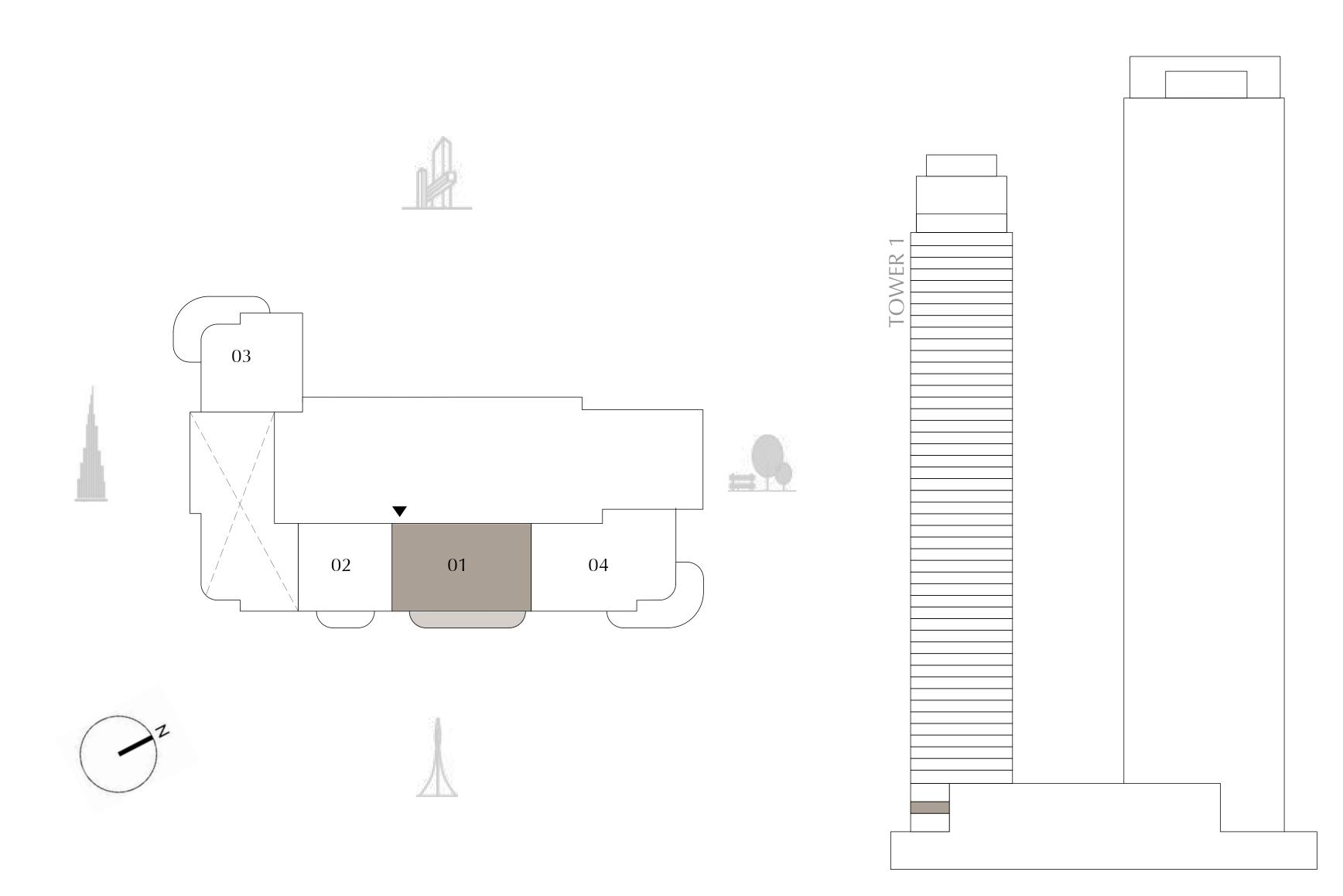
PODIUM LEVEL 1 UNIT 01

SUITE AREA 997.38 SQ.FT. BALCONY AREA 165.87 SQ.FT.

TOTAL AREA

1,163.25 SQ.FT.

KEY PLAN



7. The developer reserves the right to make revisions / alterations, at it's absolute discretion, without any liability whatsoever.

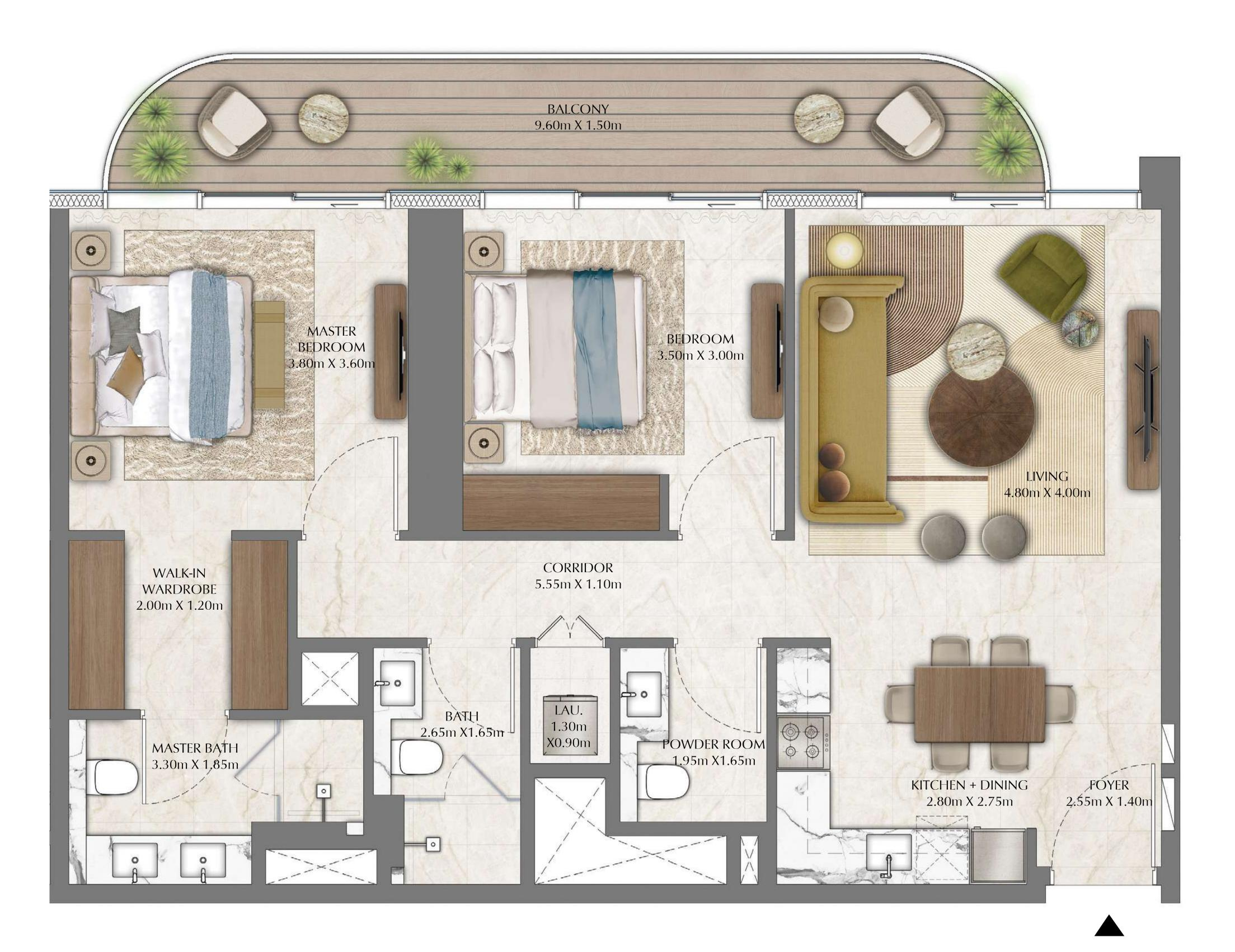
92.66 SQ.M.

15.41 SQ.M.

108.07 SQ.M.

KEY SECTION

FLOOR PLAN 1. All dimensions are in imperial and metric, and measured from finish to finish excluding construction tolerances. 2. All materials, dimensions, and drawings are approximate only. 3. Information is subject to change without notice, at developer's absolute discretion. 4. Actual area may vary from the stated area. 5. Drawings not to scale. 6. All images used are for illustrative purposes only and do not represent the actual size, features, specifications, fittings, and furnishings.







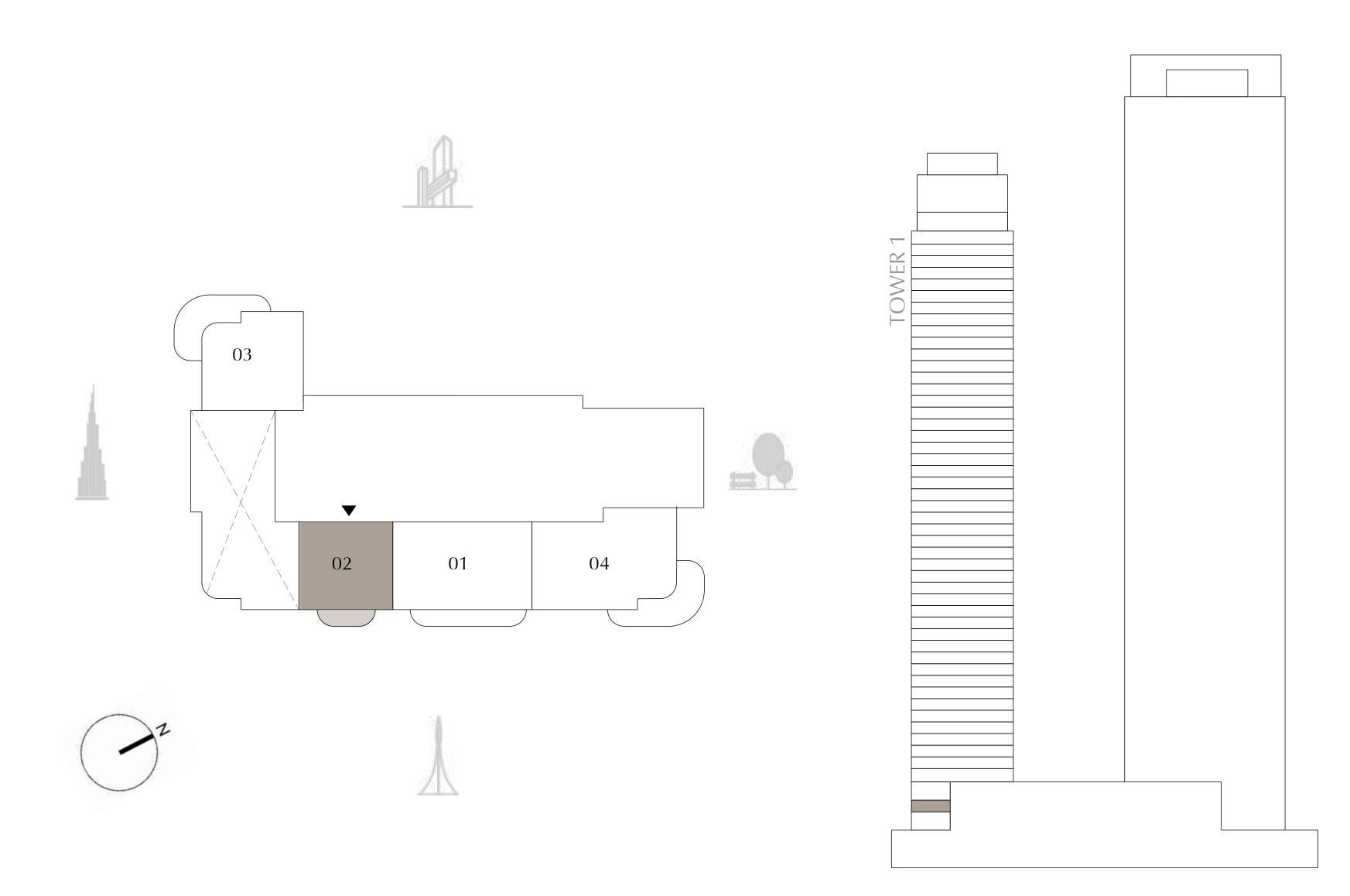
DIFC Views

TOWER 1 1 BEDROOM

PODIUM LEVEL 1 UNIT 02

| SUITE AREA | 687.92 SQ.FT. |
|--------------|---------------|
| BALCONY AREA | 77.28 SQ.FT. |
| TOTAL AREA | 765.20 SQ.FT. |

KEY PLAN

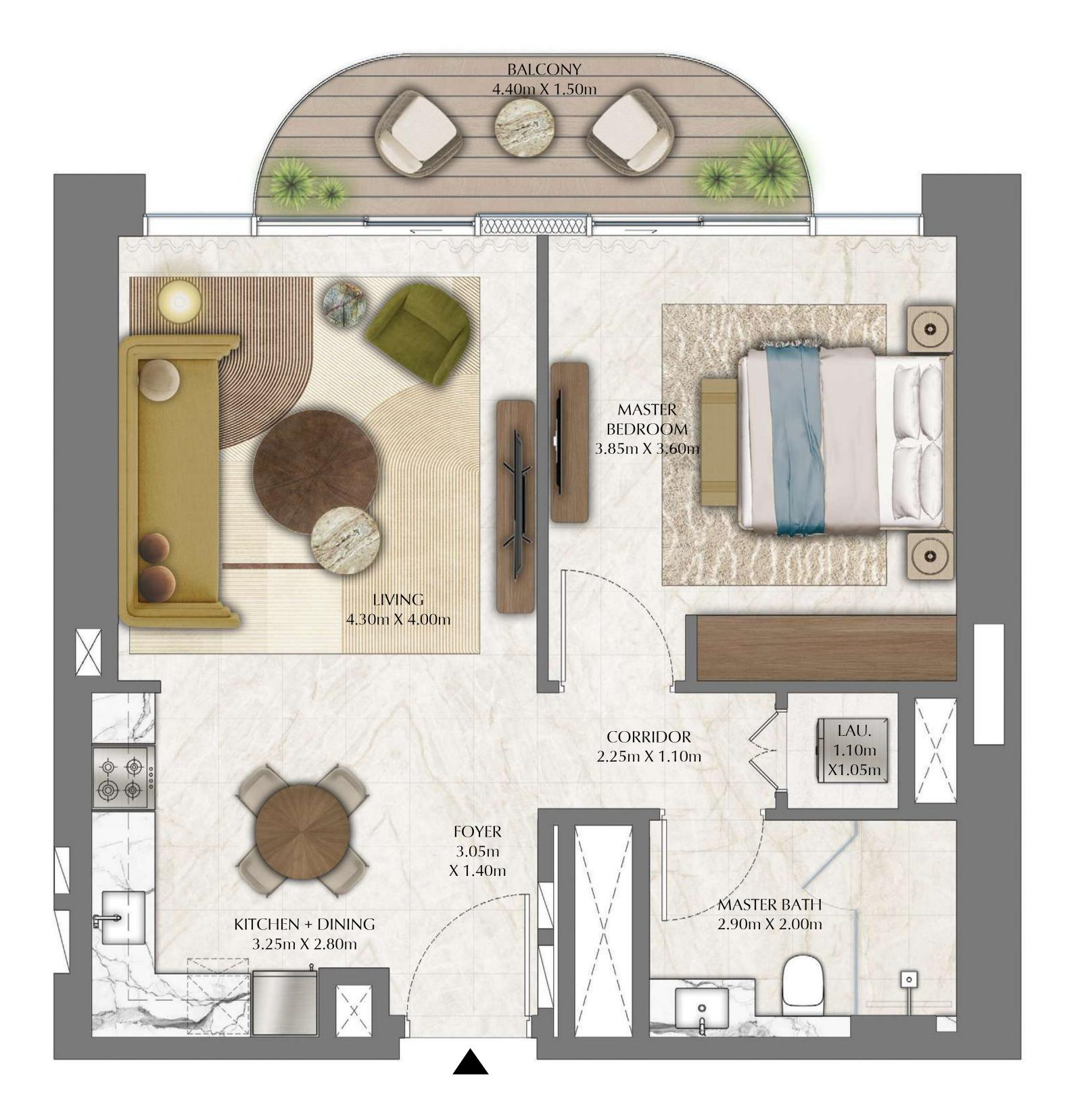


FLOOR PLAN 1. All dimensions are in imperial and metric, and measured from finish to finish excluding construction tolerances. 2. All materials, dimensions, and drawings are approximate only. 3. Information is subject to change without notice, at developer's absolute discretion. 4. Actual area may vary from the stated area. 5. Drawings not to scale. 6. All images used are for illustrative purposes only and do not represent the actual size, features, specifications, fittings, and furnishings. 7. The developer reserves the right to make revisions / alterations, at it's absolute discretion, without any liability whatsoever.

63.91 SQ.M.

7.18 SQ.M.

71.09 SQ.M.







DIFC Views

TOWER 1 1 BEDROOM

PODIUM LEVEL 1 UNIT 03

SUITE AREA

BALCONY AREA

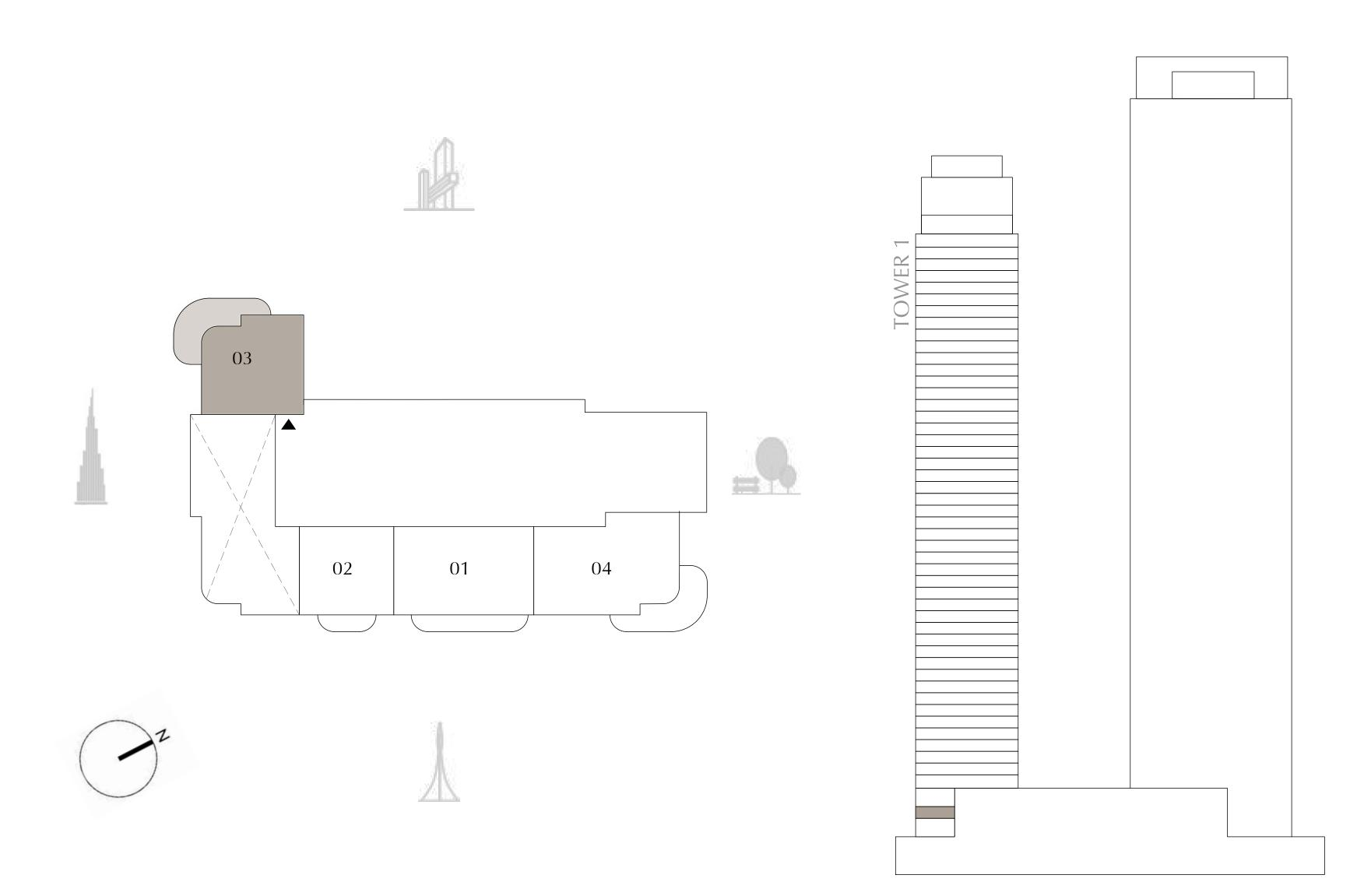
TOTAL AREA

763.38 SQ.FT.

293.10 SQ.FT.

1,056.48 SQ.FT.

KEY PLAN



FLOOR PLAN 1. All dimensions are in imperial and metric, and measured from finish to finish excluding construction tolerances. 2. All materials, dimensions, and drawings are approximate only. 3. Information is subject to change without notice, at developer's absolute discretion. 4. Actual area may vary from the stated area. 5. Drawings not to scale. 6. All images used are for illustrative purposes only and do not represent the actual size, features, specifications, fittings, and furnishings. 7. The developer reserves the right to make revisions / alterations, at it's absolute discretion, without any liability whatsoever.

70.92 SQ.M.

27.23 SQ.M.

98.15 SQ.M.







DIFC Views

TOWER 1 2 BEDROOM

PODIUM LEVEL 1 UNIT 04

SUITE AREA

1,093.72 SQ.FT.

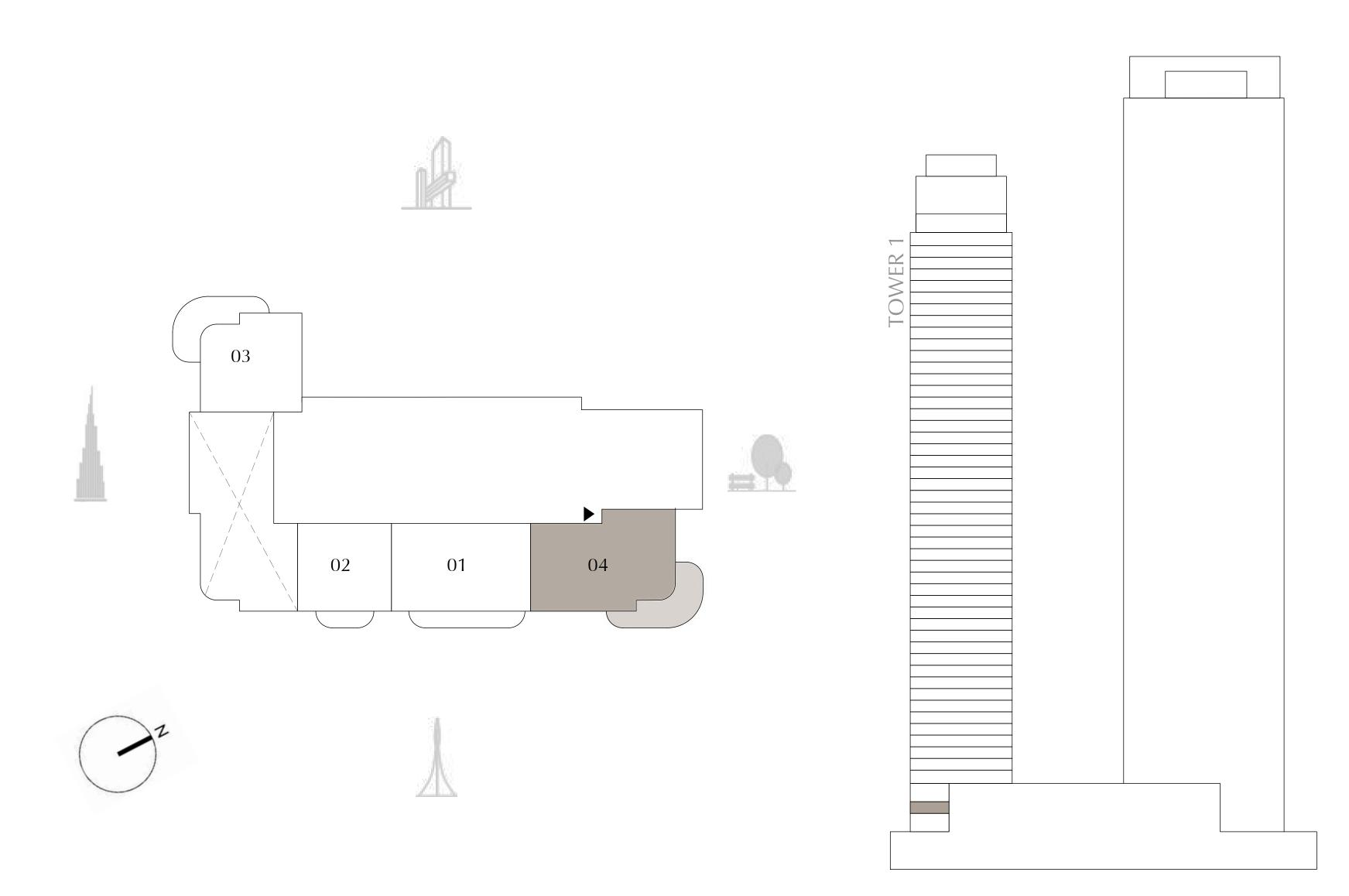
293.10 SQ.FT.

BALCONY AREA

TOTAL AREA

1,386.82 SQ.FT.

KEY PLAN



FLOOR PLAN 1. All dimensions are in imperial and metric, and measured from finish to finish excluding construction tolerances. 2. All materials, dimensions, and drawings are approximate only. 3. Information is subject to change without notice, at developer's absolute discretion. 4. Actual area may vary from the stated area. 5. Drawings not to scale. 6. All images used are for illustrative purposes only and do not represent the actual size, features, specifications, fittings, and furnishings. 7. The developer reserves the right to make revisions / alterations, at it's absolute discretion, without any liability whatsoever.

101.61 SQ.M.

27.23 SQ.M.

128.84 SQ.M.







DIFC Views

TOWER 1 2 BEDROOM

PODIUM LEVEL 2 UNIT 01

SUITE AREA

BALCONY AREA

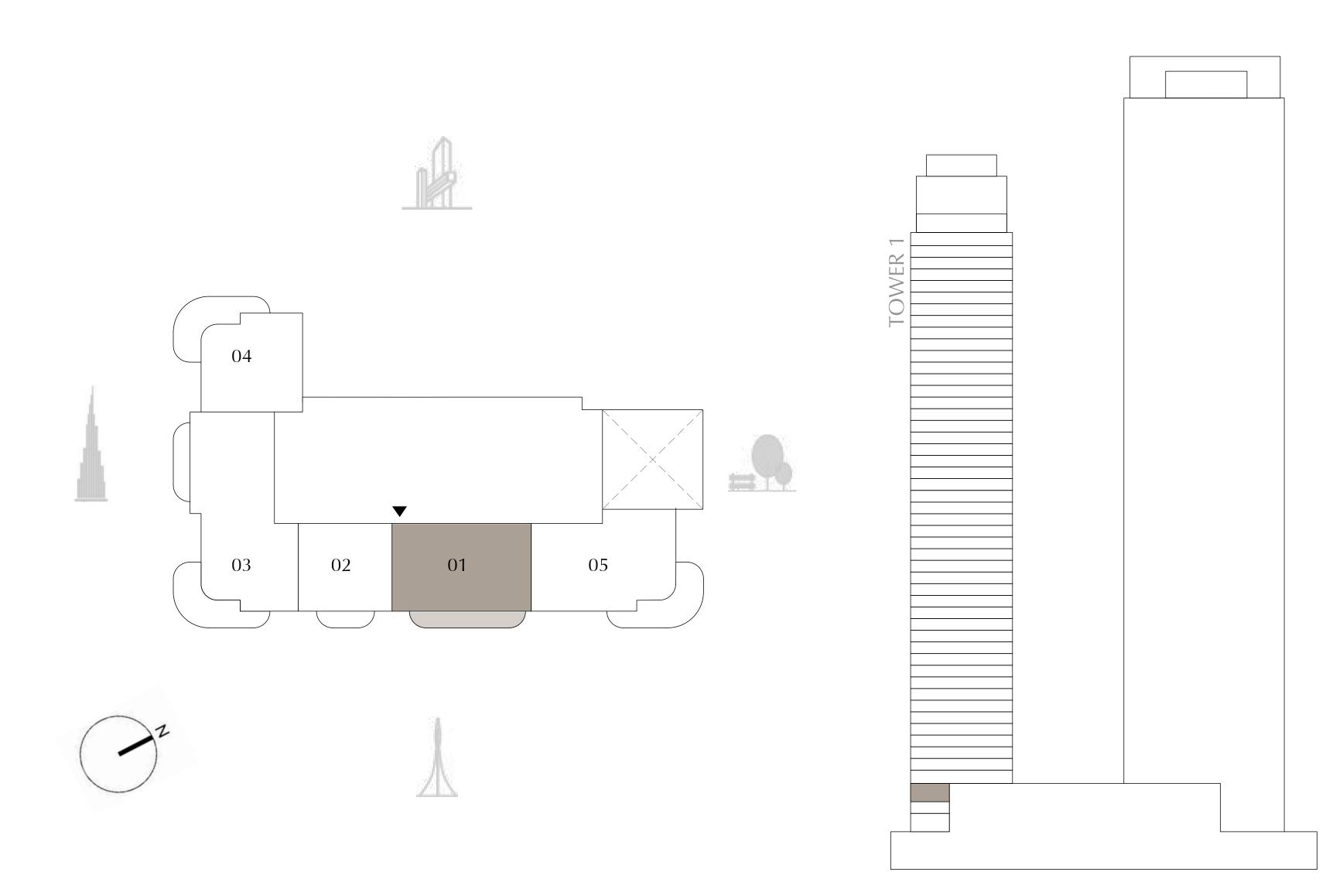
TOTAL AREA

997.38 SQ.FT.

165.87 SQ.FT.

1,163.25 SQ.FT.

KEY PLAN

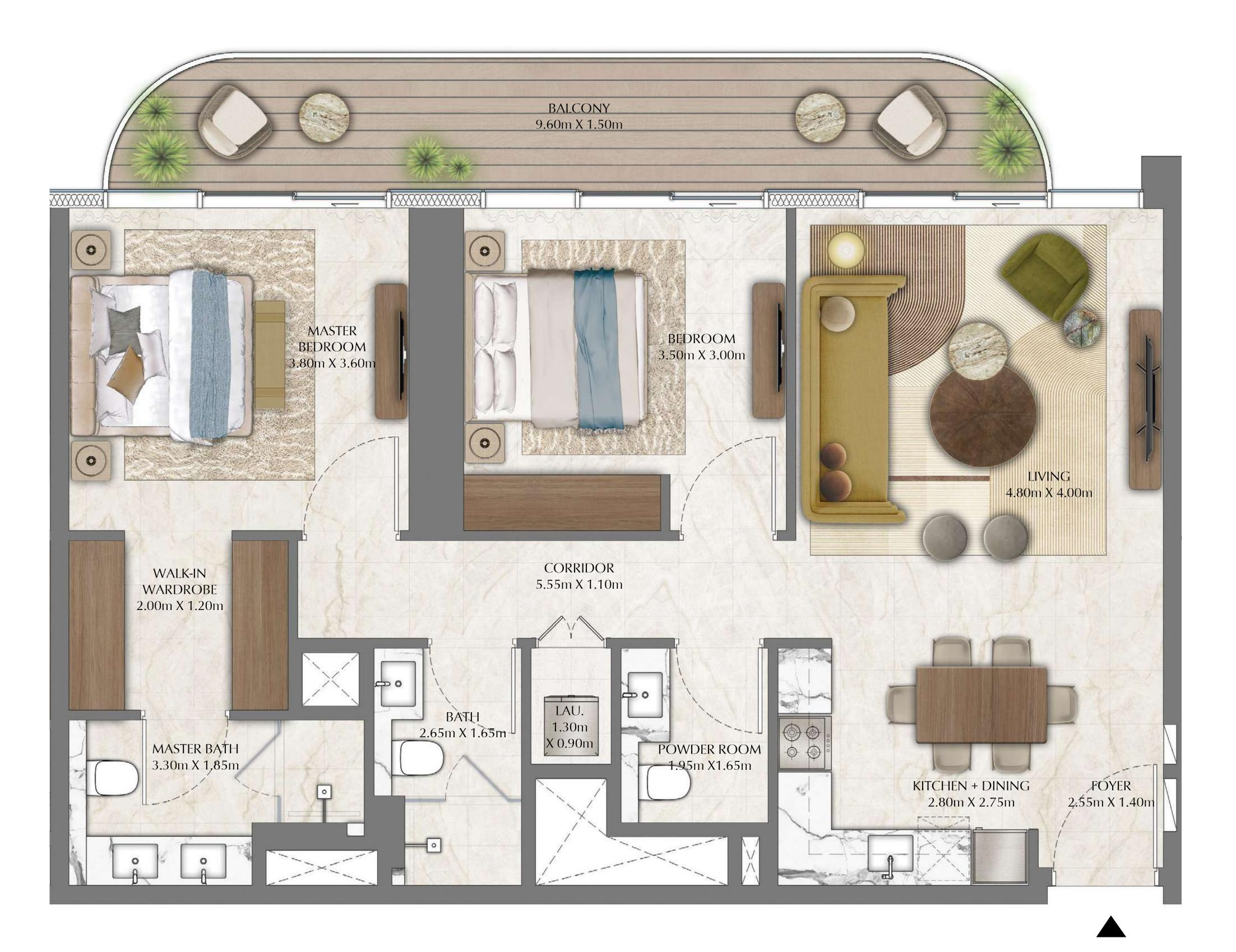


FLOOR PLAN 1. All dimensions are in imperial and metric, and measured from finish to finish excluding construction tolerances. 2. All materials, dimensions, and drawings are approximate only. 3. Information is subject to change without notice, at developer's absolute discretion. 4. Actual area may vary from the stated area. 5. Drawings not to scale. 6. All images used are for illustrative purposes only and do not represent the actual size, features, specifications, fittings, and furnishings. 7. The developer reserves the right to make revisions / alterations, at it's absolute discretion, without any liability whatsoever.

92.66 SQ.M.

15.41 SQ.M.

108.07 SQ.M.







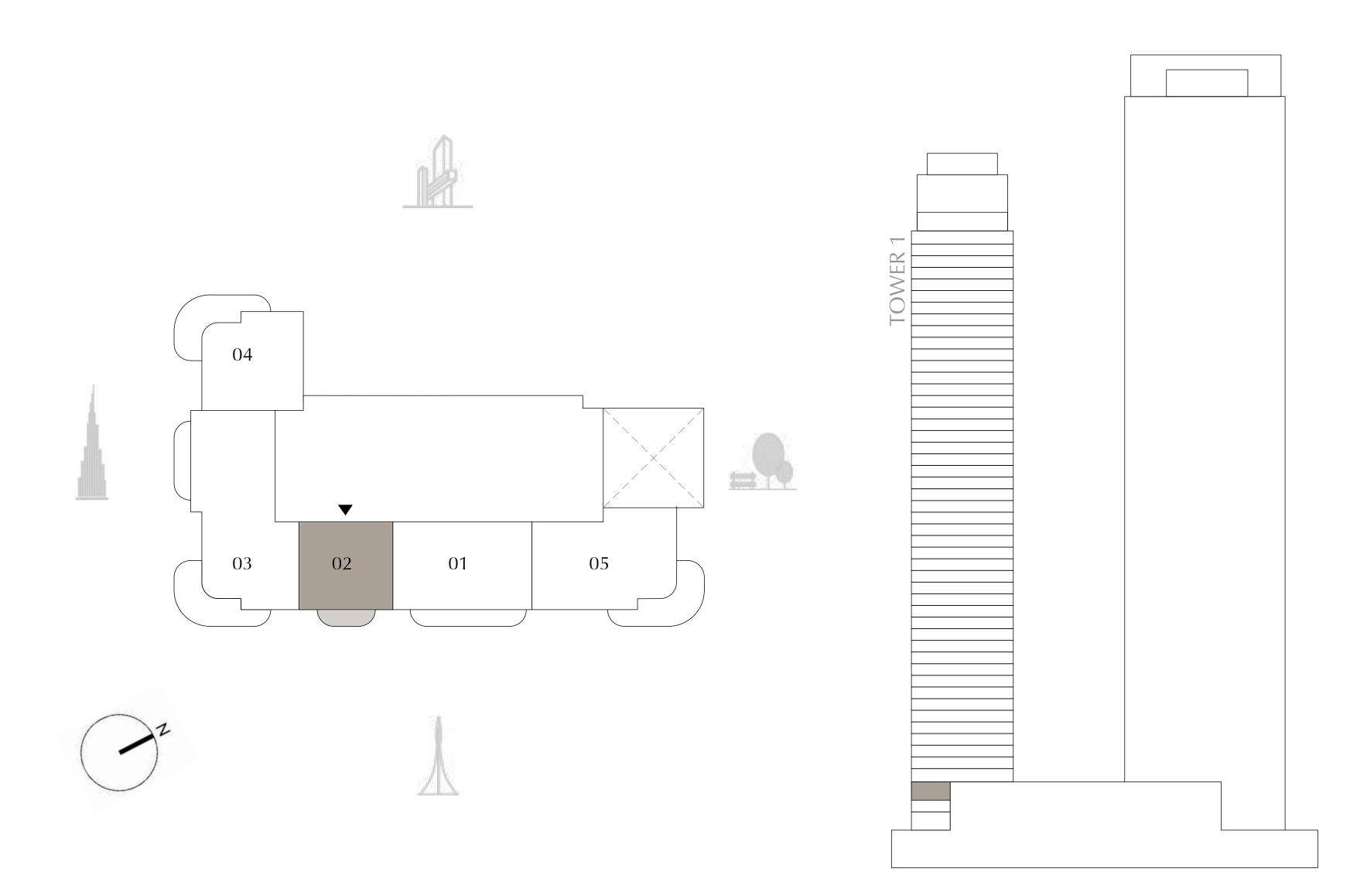
DIFC Views

TOWER 1 1 BEDROOM

PODIUM LEVEL 2 UNIT 02

| SUITE AREA | 687.92 SQ.FT. |
|--------------|---------------|
| BALCONY AREA | 77.28 SQ.FT. |
| TOTAL AREA | 765.20 SQ.FT. |

KEY PLAN




FLOOR PLAN 1. All dimensions are in imperial and metric, and measured from finish to finish excluding construction tolerances. 2. All materials, dimensions, and drawings are approximate only. 3. Information is subject to change without notice, at developer's absolute discretion. 4. Actual area may vary from the stated area. 5. Drawings not to scale. 6. All images used are for illustrative purposes only and do not represent the actual size, features, specifications, fittings, and furnishings. 7. The developer reserves the right to make revisions / alterations, at it's absolute discretion, without any liability whatsoever.

63.91 SQ.M.

7.18 SQ.M.

71.09 SQ.M.







DIFC Views

TOWER 1 3 BEDROOM

PODIUM LEVEL 2 UNIT 03

SUITE AREA

1,431.82 SQ.FT.

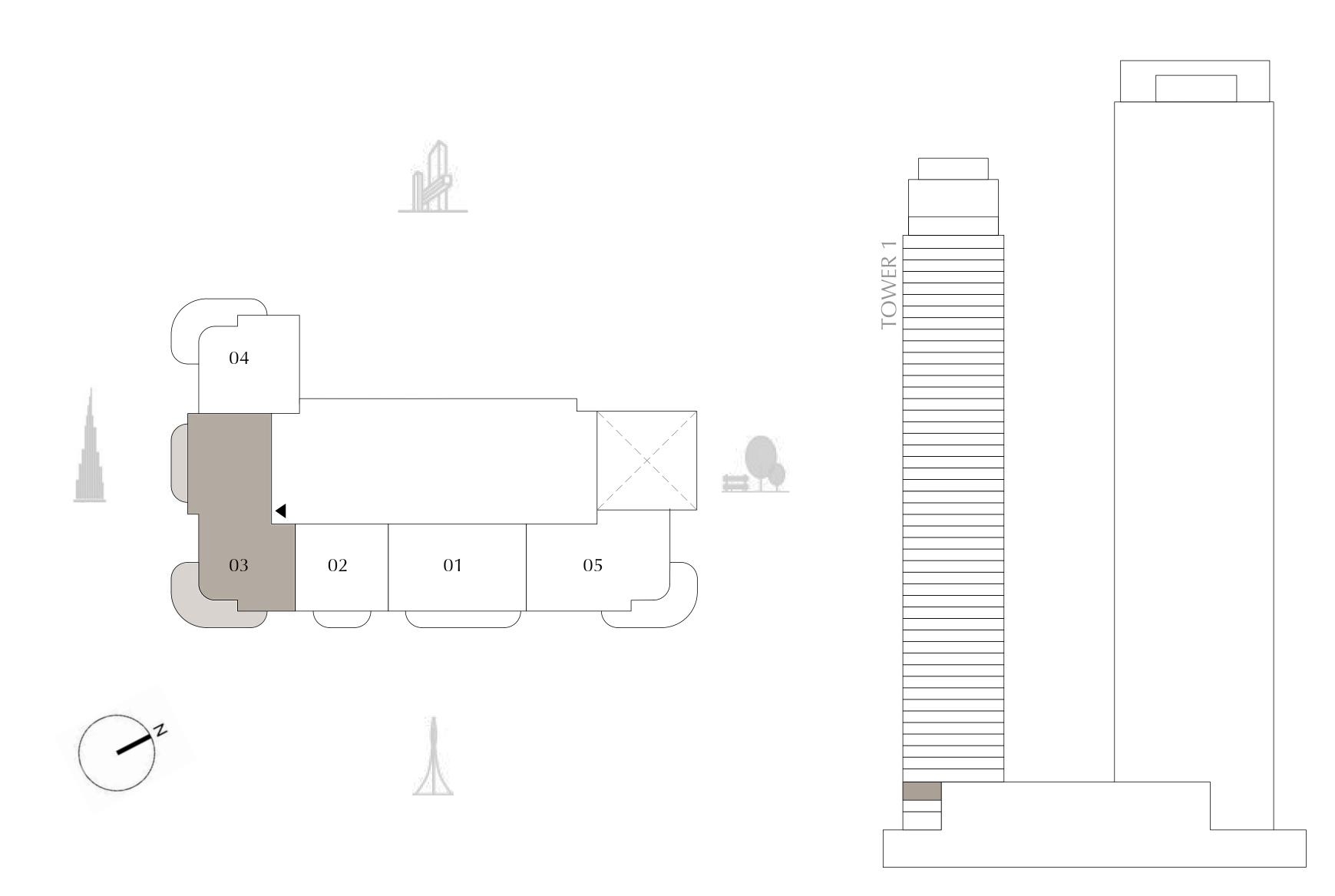
401.92 SQ.FT.

BALCONY AREA

TOTAL AREA

1,833.74 SQ.FT.

KEY PLAN



FLOOR PLAN 1. All dimensions are in imperial and metric, and measured from finish to finish excluding construction tolerances. 2. All materials, dimensions, and drawings are approximate only. 3. Information is subject to change without notice, at developer's absolute discretion. 4. Actual area may vary from the stated area. 5. Drawings not to scale. 6. All images used are for illustrative purposes only and do not represent the actual size, features, specifications, fittings, and furnishings. 7. The developer reserves the right to make revisions / alterations, at it's absolute discretion, without any liability whatsoever.



37.34 SQ.M.

170.36 SQ.M.







DIFC Views

TOWER 1 1 BEDROOM

PODIUM LEVEL 2 UNIT 04

SUITE AREA

763.38 SQ.FT.

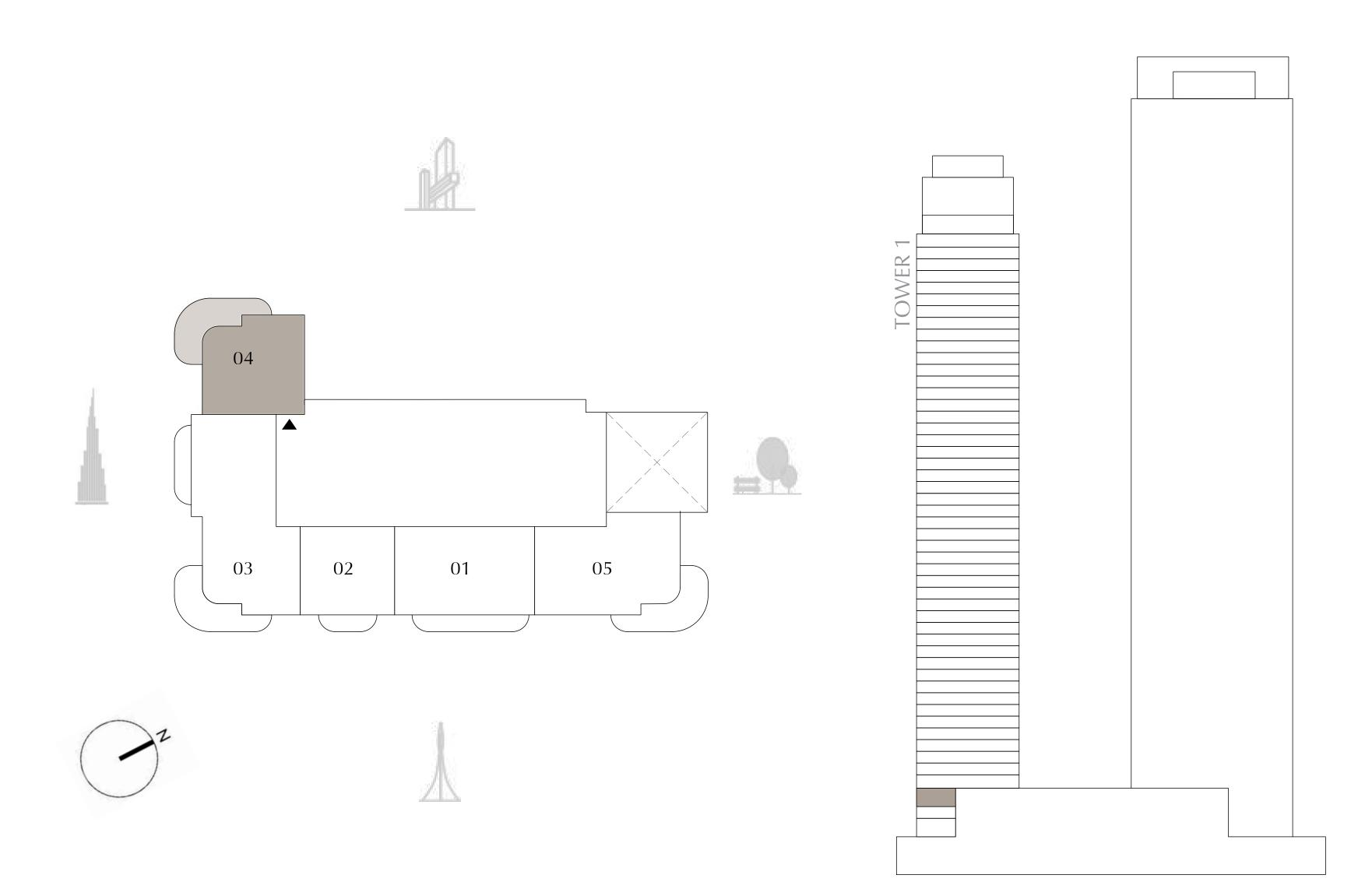
293.10 SQ.FT.

BALCONY AREA

TOTAL AREA

1,056.48 SQ.FT.

KEY PLAN



FLOOR PLAN 1. All dimensions are in imperial and metric, and measured from finish to finish excluding construction tolerances. 2. All materials, dimensions, and drawings are approximate only. 3. Information is subject to change without notice, at developer's absolute discretion. 4. Actual area may vary from the stated area. 5. Drawings not to scale. 6. All images used are for illustrative purposes only and do not represent the actual size, features, specifications, fittings, and furnishings. 7. The developer reserves the right to make revisions / alterations, at it's absolute discretion, without any liability whatsoever.

70.92 SQ.M.

27.23 SQ.M.

98.15 SQ.M.







DIFC Views

TOWER 1 2 BEDROOM

PODIUM LEVEL 2 UNIT 05

SUITE AREA

1,093.72 SQ.FT.

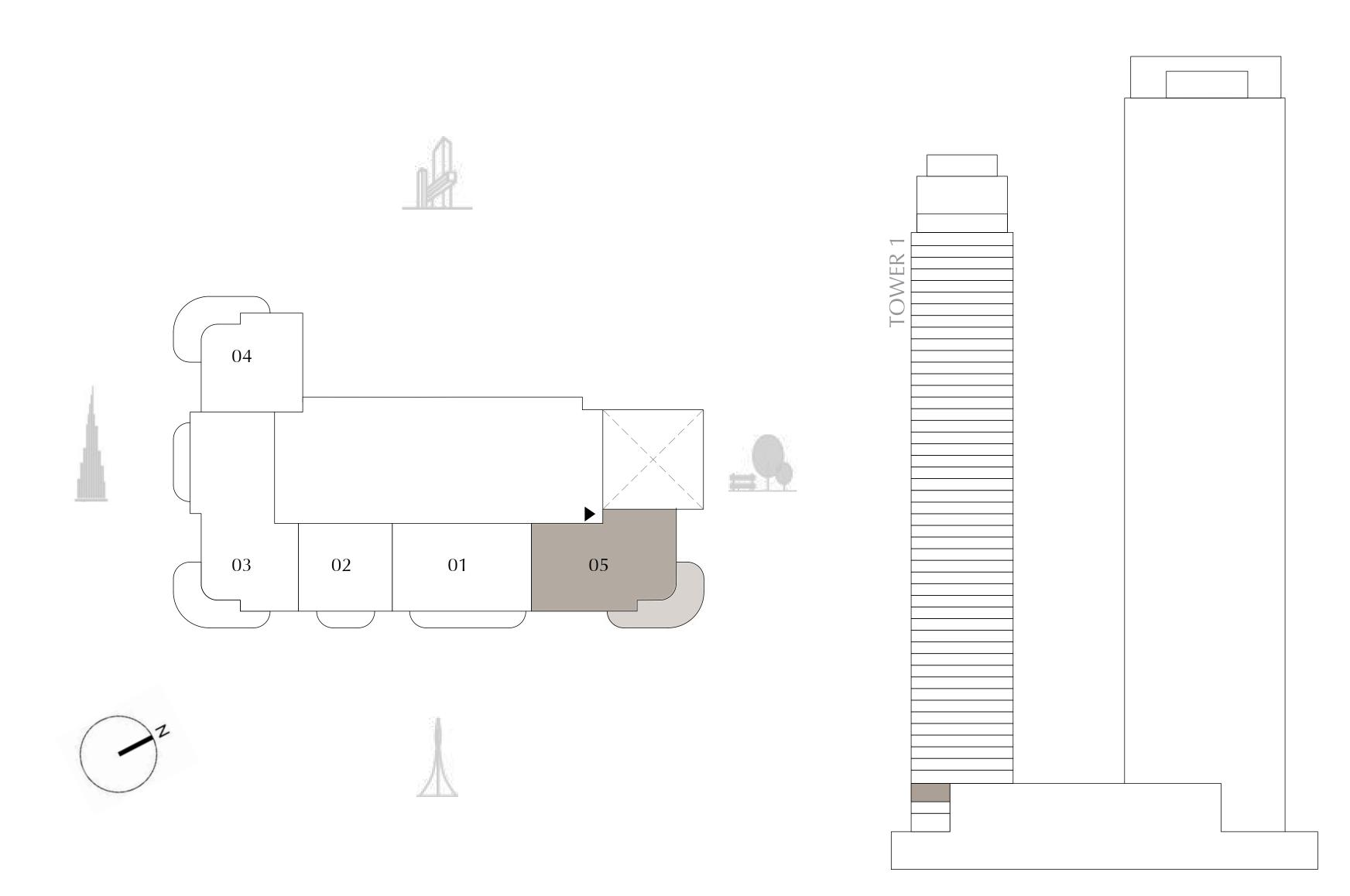
BALCONY AREA

TOTAL AREA

1,386.82 SQ.FT.

293.10 SQ.FT.

KEY PLAN



FLOOR PLAN 1. All dimensions are in imperial and metric, and measured from finish to finish excluding construction tolerances. 2. All materials, dimensions, and drawings are approximate only. 3. Information is subject to change without notice, at developer's absolute discretion. 4. Actual area may vary from the stated area. 5. Drawings not to scale. 6. All images used are for illustrative purposes only and do not represent the actual size, features, specifications, fittings, and furnishings. 7. The developer reserves the right to make revisions / alterations, at it's absolute discretion, without any liability whatsoever.

101.61 SQ.M.

27.23 SQ.M.

128.84 SQ.M.







DIFC Views

TOWER 1 2 BEDROOM

PODIUM LEVEL 3 UNIT 01

SUITE AREA

1,002.01 SQ.FT.

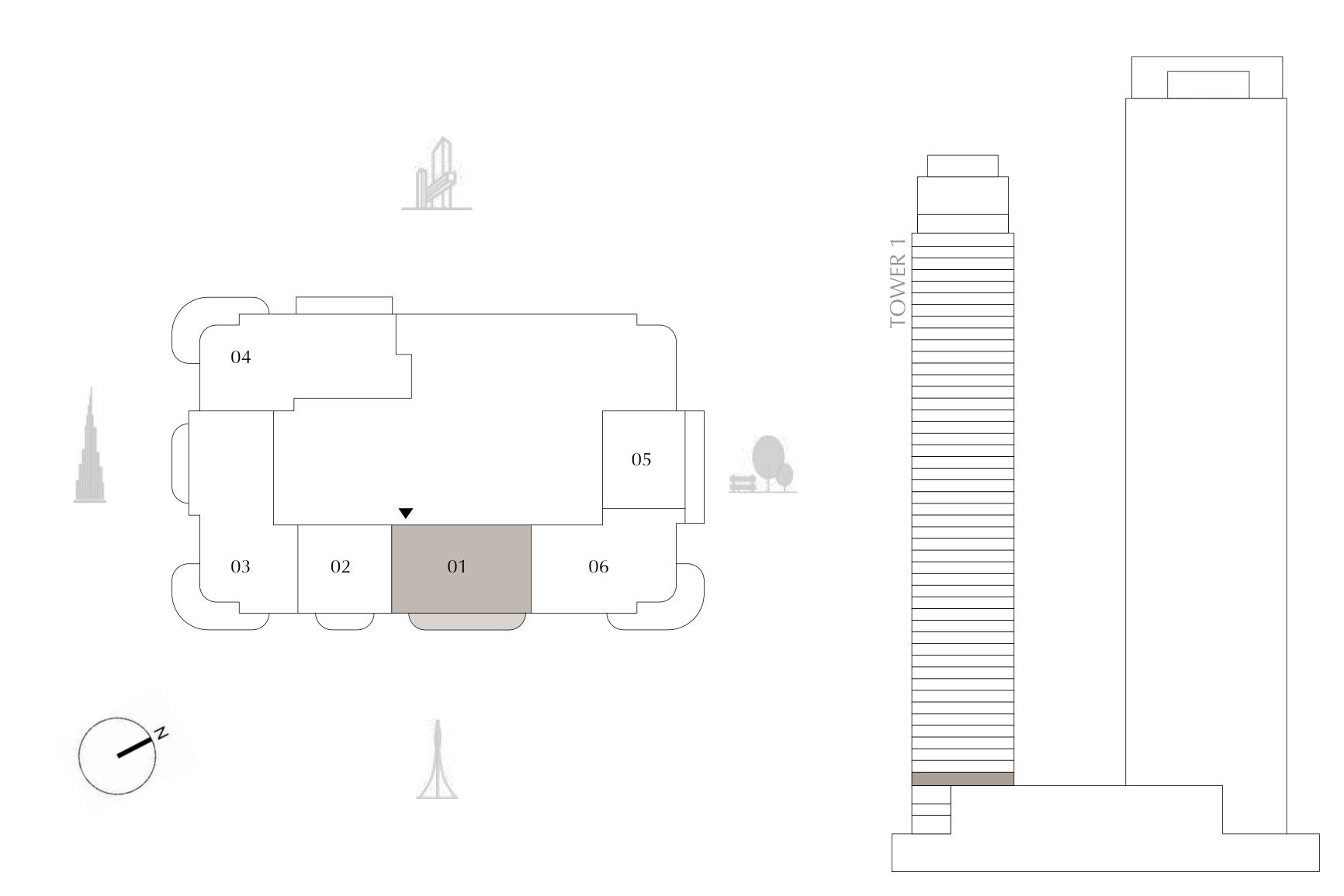
BALCONY AREA

TOTAL AREA

1,167.88 SQ.FT.

165.87 SQ.FT.

KEY PLAN

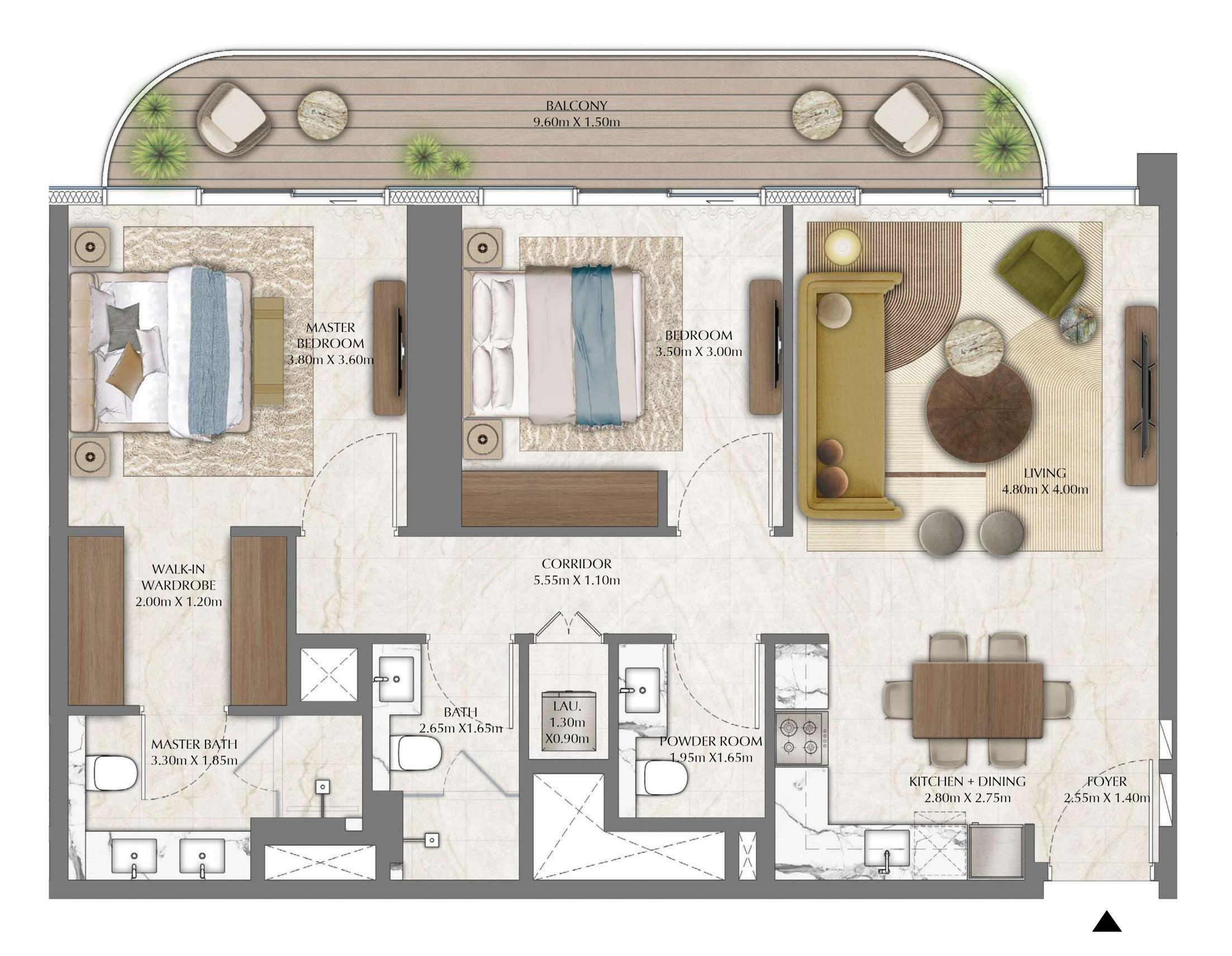


FLOOR PLAN 1. All dimensions are in imperial and metric, and measured from finish to finish excluding construction tolerances. 2. All materials, dimensions, and drawings are approximate only. 3. Information is subject to change without notice, at developer's absolute discretion. 4. Actual area may vary from the stated area. 5. Drawings not to scale. 6. All images used are for illustrative purposes only and do not represent the actual size, features, specifications, fittings, and furnishings. 7. The developer reserves the right to make revisions / alterations, at it's absolute discretion, without any liability whatsoever.

93.09 SQ.M.

15.41 SQ.M.

108.50 SQ.M.







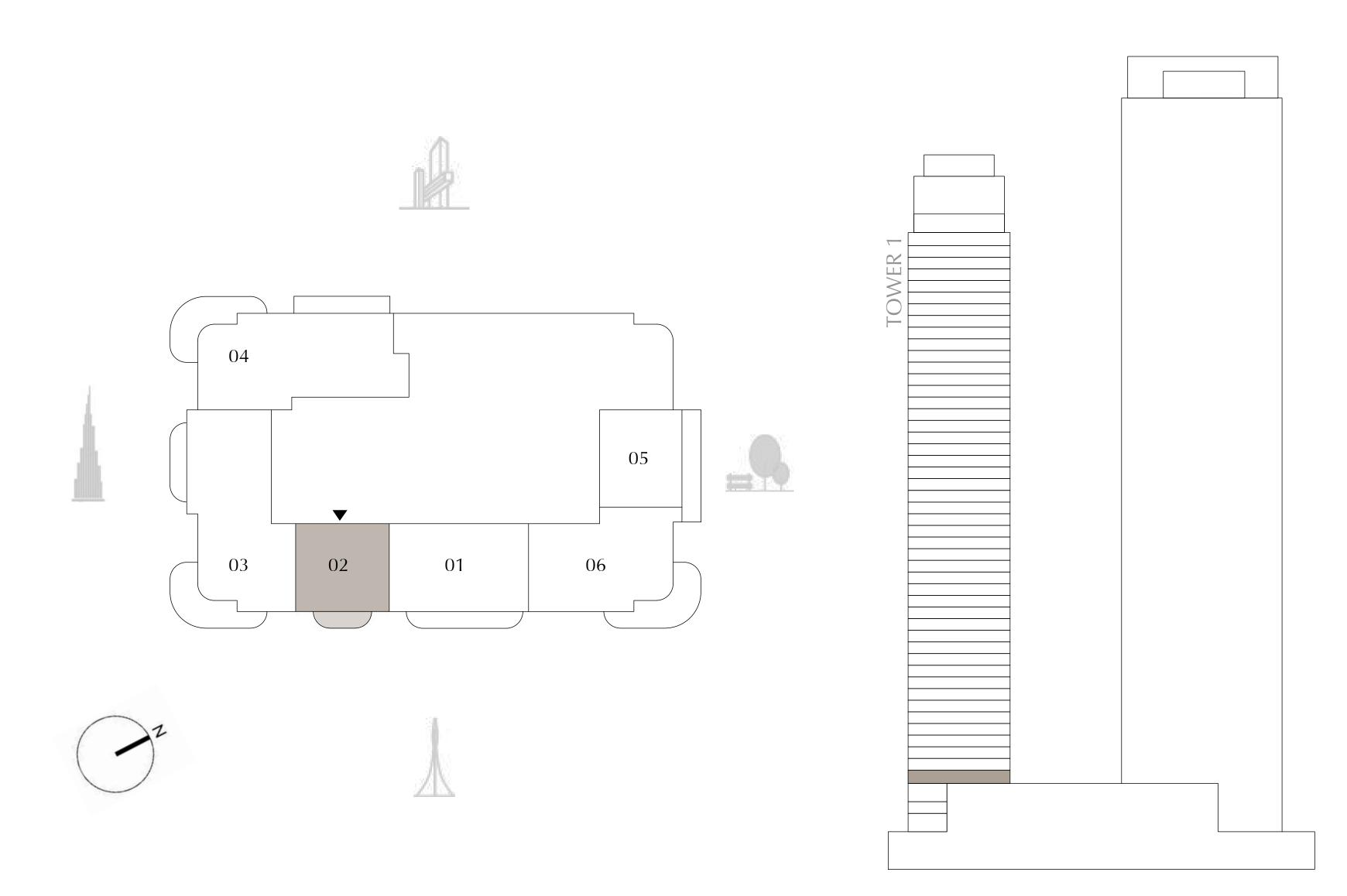
DIFC Views

TOWER 1 1 BEDROOM

| PODIUM LEVEL 3 | UNIT 02 |
|----------------|---------|
| | |

SUITE AREA683.72 SQ.FT.BALCONY AREA77.28 SQ.FT.TOTAL AREA761.00 SQ.FT.

KEY PLAN




FLOOR PLAN 1. All dimensions are in imperial and metric, and measured from finish to finish excluding construction tolerances. 2. All materials, dimensions, and drawings are approximate only. 3. Information is subject to change without notice, at developer's absolute discretion. 4. Actual area may vary from the stated area. 5. Drawings not to scale. 6. All images used are for illustrative purposes only and do not represent the actual size, features, specifications, fittings, and furnishings. 7. The developer reserves the right to make revisions / alterations, at it's absolute discretion, without any liability whatsoever.

63.52 SQ.M.

7.18 SQ.M.

70.70 SQ.M.







DIFC Views

TOWER 1 3 BEDROOM

PODIUM LEVEL 3 UNIT 03

SUITE AREA

1,431.17 SQ.FT.

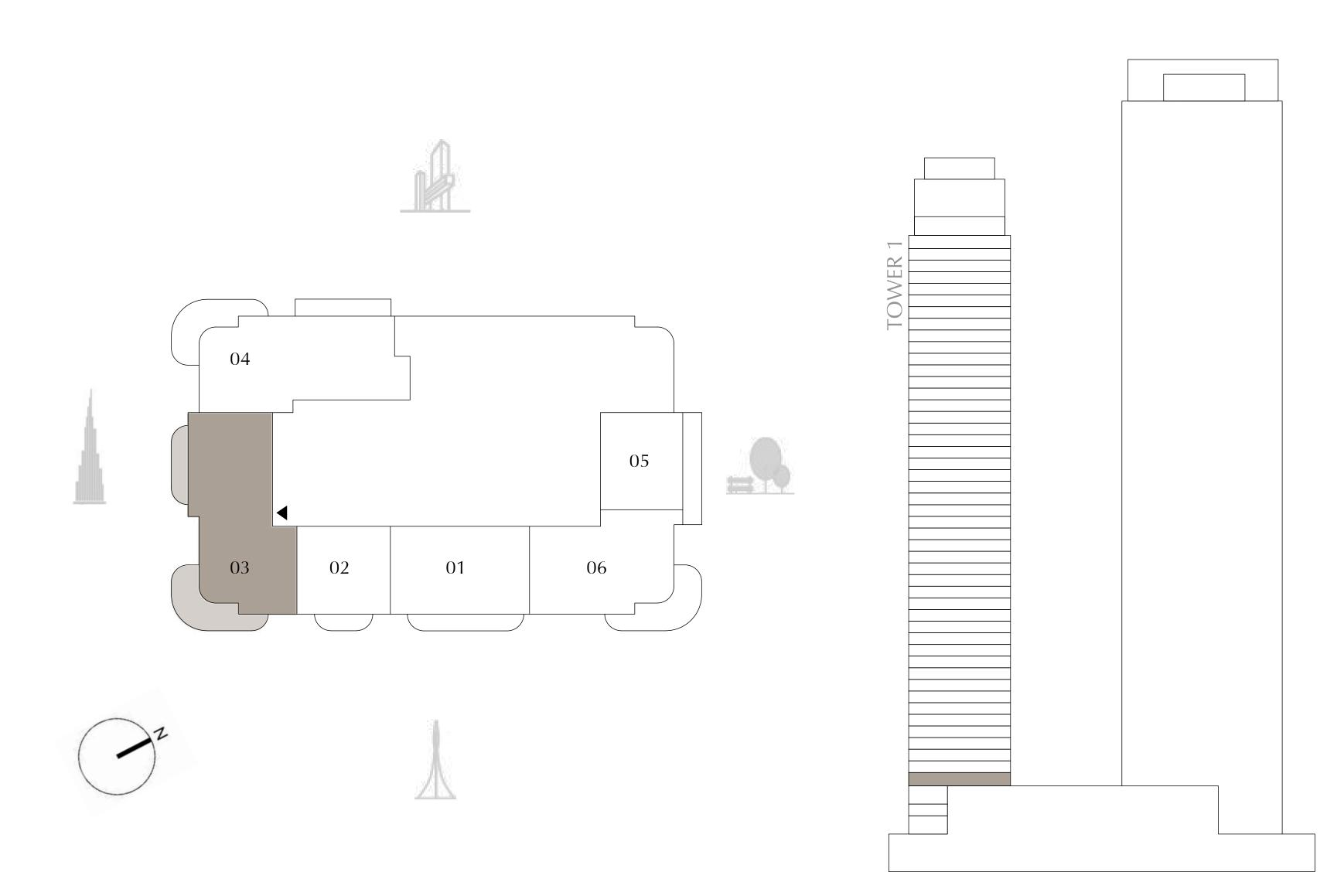
402.35 SQ.FT.

BALCONY AREA

TOTAL AREA

1,833.52 SQ.FT.

KEY PLAN



FLOOR PLAN 1. All dimensions are in imperial and metric, and measured from finish to finish excluding construction tolerances. 2. All materials, dimensions, and drawings are approximate only. 3. Information is subject to change without notice, at developer's absolute discretion. 4. Actual area may vary from the stated area. 5. Drawings not to scale. 6. All images used are for illustrative purposes only and do not represent the actual size, features, specifications, fittings, and furnishings. 7. The developer reserves the right to make revisions / alterations, at it's absolute discretion, without any liability whatsoever.



37.38 SQ.M.

170.34 SQ.M.







DIFC Views

TOWER 1 3 BEDROOM

PODIUM LEVEL 3 UNIT 04

SUITE AREA

BALCONY AREA

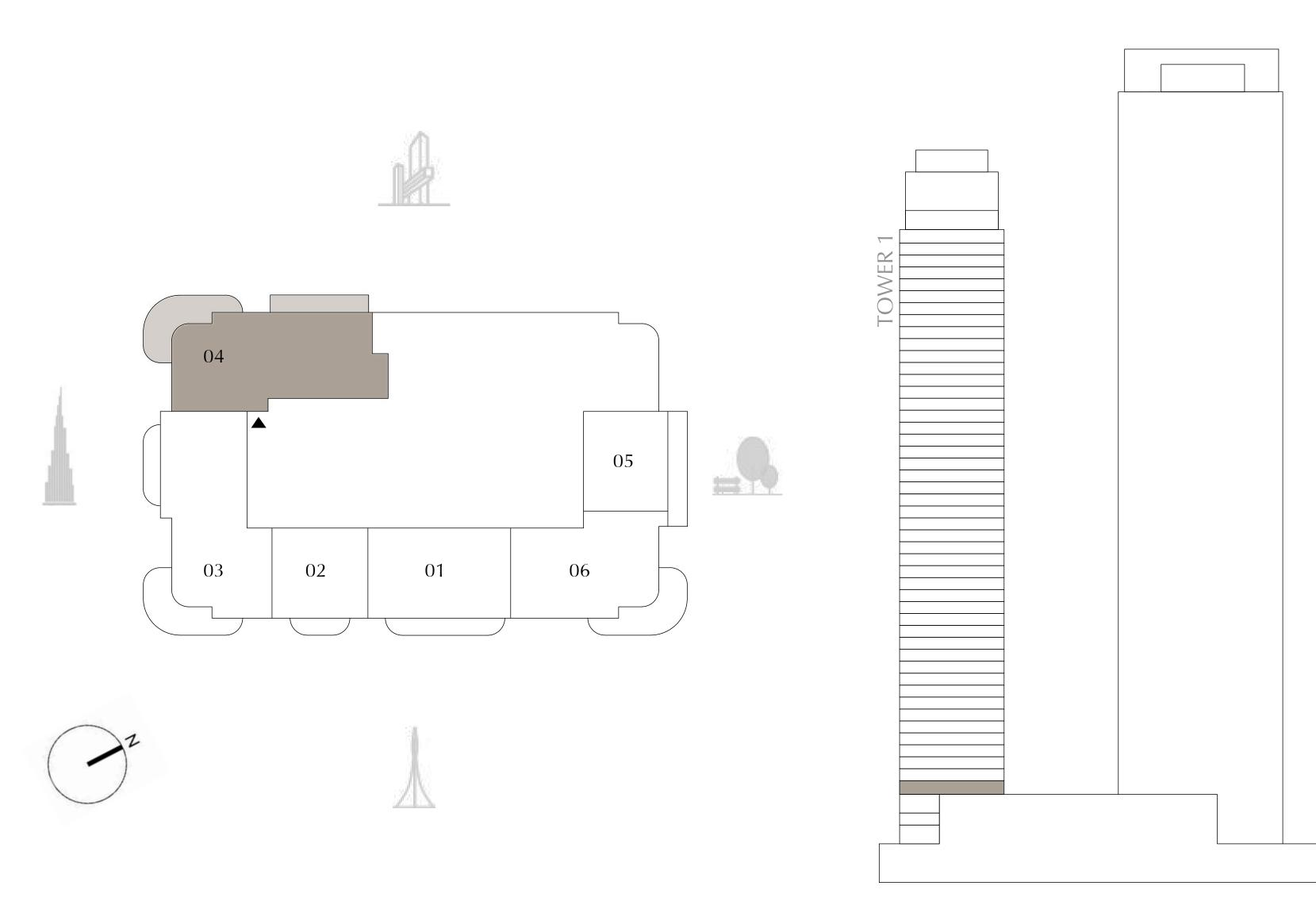
TOTAL AREA

1,514.48 SQ.FT.

439.17 SQ.FT.

1,953.65 SQ.FT.

KEY PLAN



FLOOR PLAN 1. All dimensions are in imperial and metric, and measured from finish to finish excluding construction tolerances. 2. All materials, dimensions, and drawings are approximate only. 3. Information is subject to change without notice, at developer's absolute discretion. 4. Actual area may vary from the stated area. 5. Drawings not to scale. 6. All images used are for illustrative purposes only and do not represent the actual size, features, specifications, fittings, and furnishings. 7. The developer reserves the right to make revisions / alterations, at it's absolute discretion, without any liability whatsoever.



- 140.70 SQ.M.
- 40.80 SQ.M.
- 181.50 SQ.M.





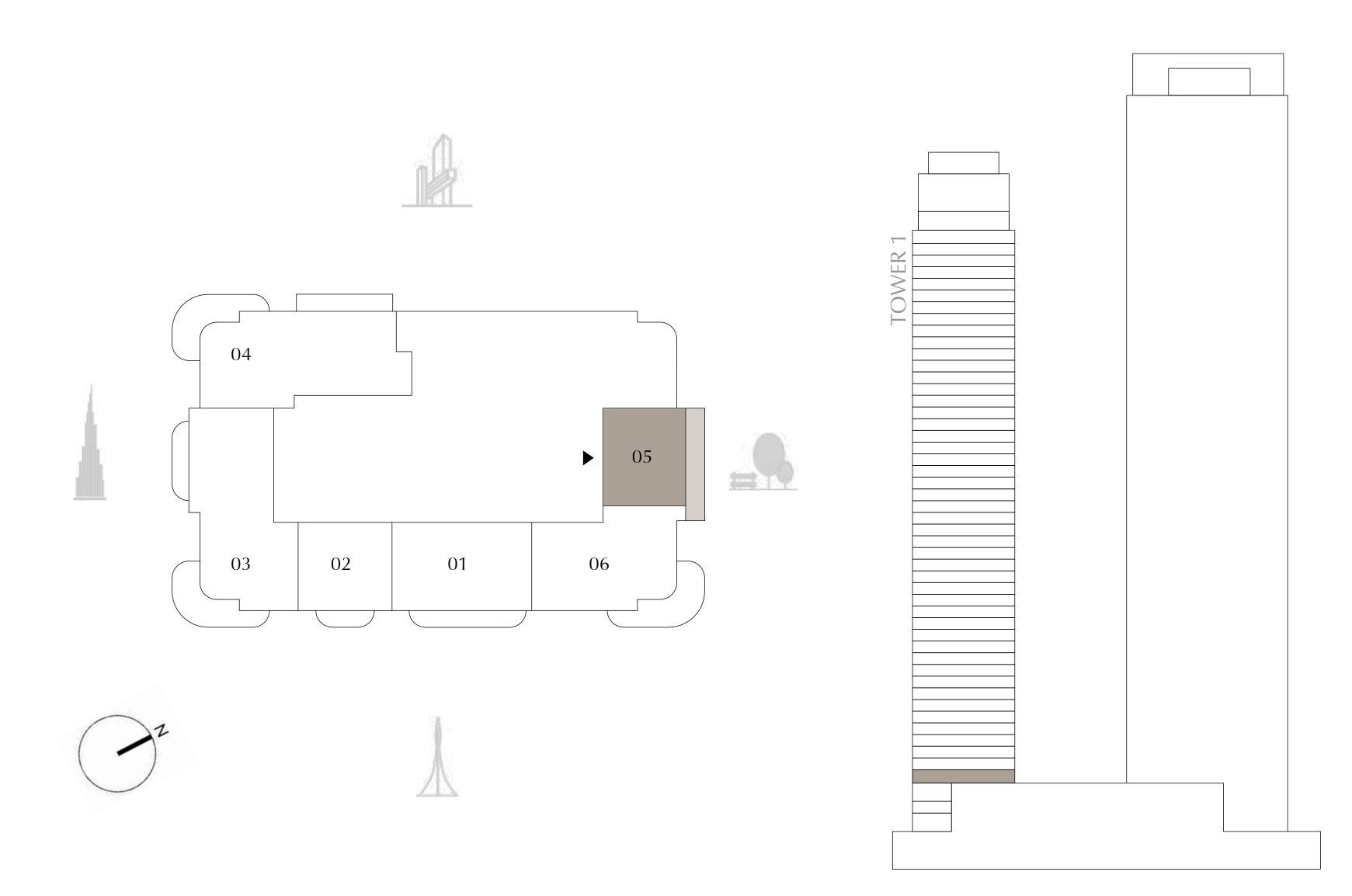
DIFC Views

TOWER 1 1 BEDROOM

| PODIUM LEVEL 3 | UNIT 05 |
|----------------|---------|
| | |

SUITE AREA678.45 SQ.FT.BALCONY AREA168.46 SQ.FT.TOTAL AREA846.91 SQ.FT.

KEY PLAN



FLOOR PLAN 1. All dimensions are in imperial and metric, and measured from finish to finish excluding construction tolerances. 2. All materials, dimensions, and drawings are approximate only. 3. Information is subject to change without notice, at developer's absolute discretion. 4. Actual area may vary from the stated area. 5. Drawings not to scale. 6. All images used are for illustrative purposes only and do not represent the actual size, features, specifications, fittings, and furnishings. 7. The developer reserves the right to make revisions / alterations, at it's absolute discretion, without any liability whatsoever.



15.65 SQ.M.

78.68 SQ.M.



| | | * |
|----------------------------|---|---|
| | | |
| | | |
| | | |
| | 8 | |
| C | | |
| | | |
| IEN + DININC 5m X 2.75m | | 8 |
| | | |





DIFC Views

TOWER 1 2 BEDROOM

PODIUM LEVEL 3 UNIT 06

SUITE AREA

1,092.97 SQ.FT.

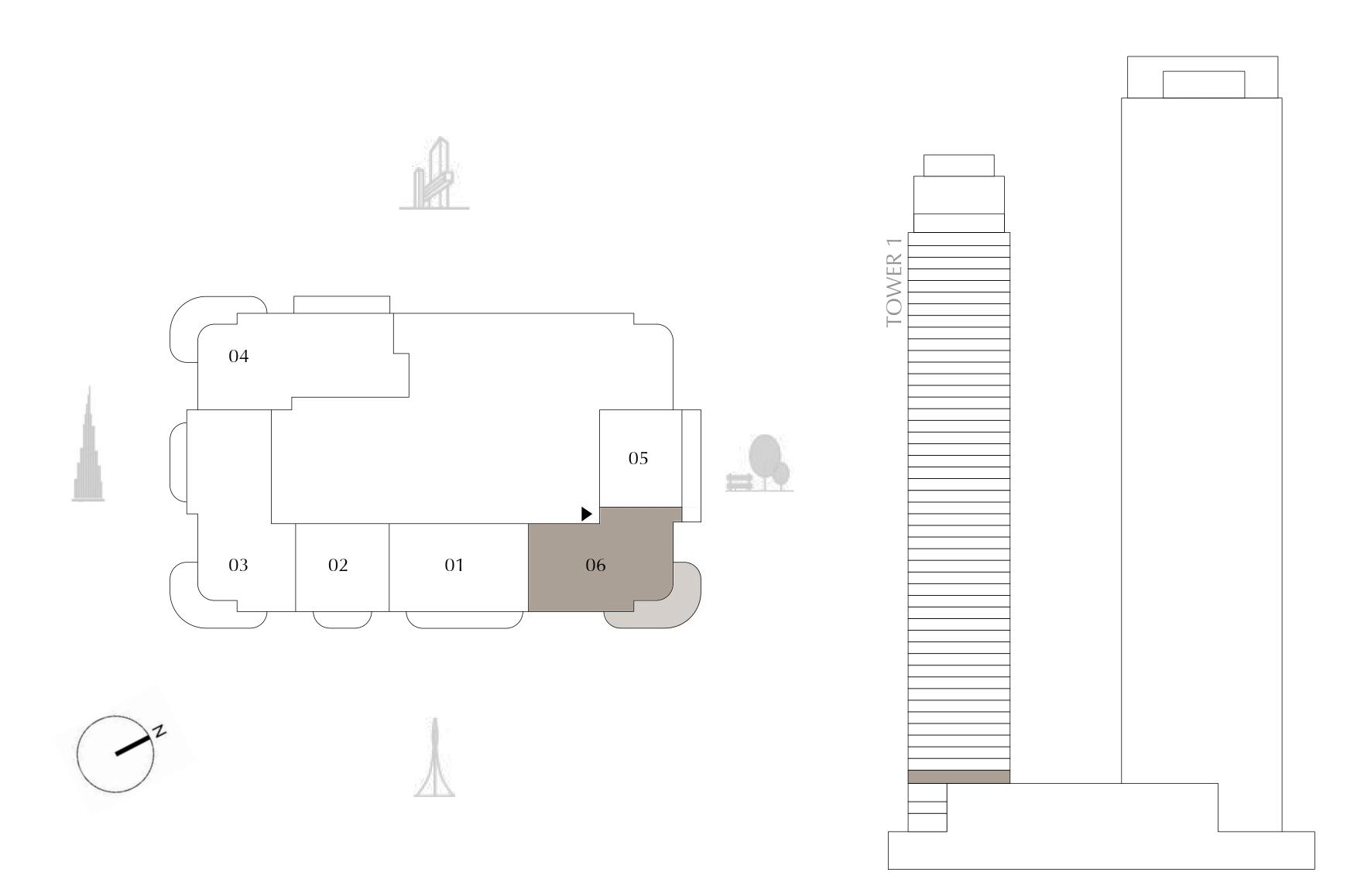
293.64 SQ.FT.

BALCONY AREA

TOTAL AREA

1,386.61 SQ.FT.

KEY PLAN



FLOOR PLAN 1. All dimensions are in imperial and metric, and measured from finish to finish excluding construction tolerances. 2. All materials, dimensions, and drawings are approximate only. 3. Information is subject to change without notice, at developer's absolute discretion. 4. Actual area may vary from the stated area. 5. Drawings not to scale. 6. All images used are for illustrative purposes only and do not represent the actual size, features, specifications, fittings, and furnishings. 7. The developer reserves the right to make revisions / alterations, at it's absolute discretion, without any liability whatsoever.

101.54 SQ.M.

27.28 SQ.M.

128.82 SQ.M.







DIFC Views

TOWER 1 2 BEDROOM

LEVELS 04 - 28 UNIT 01

SUITE AREA

1,006.21 SQ.FT.

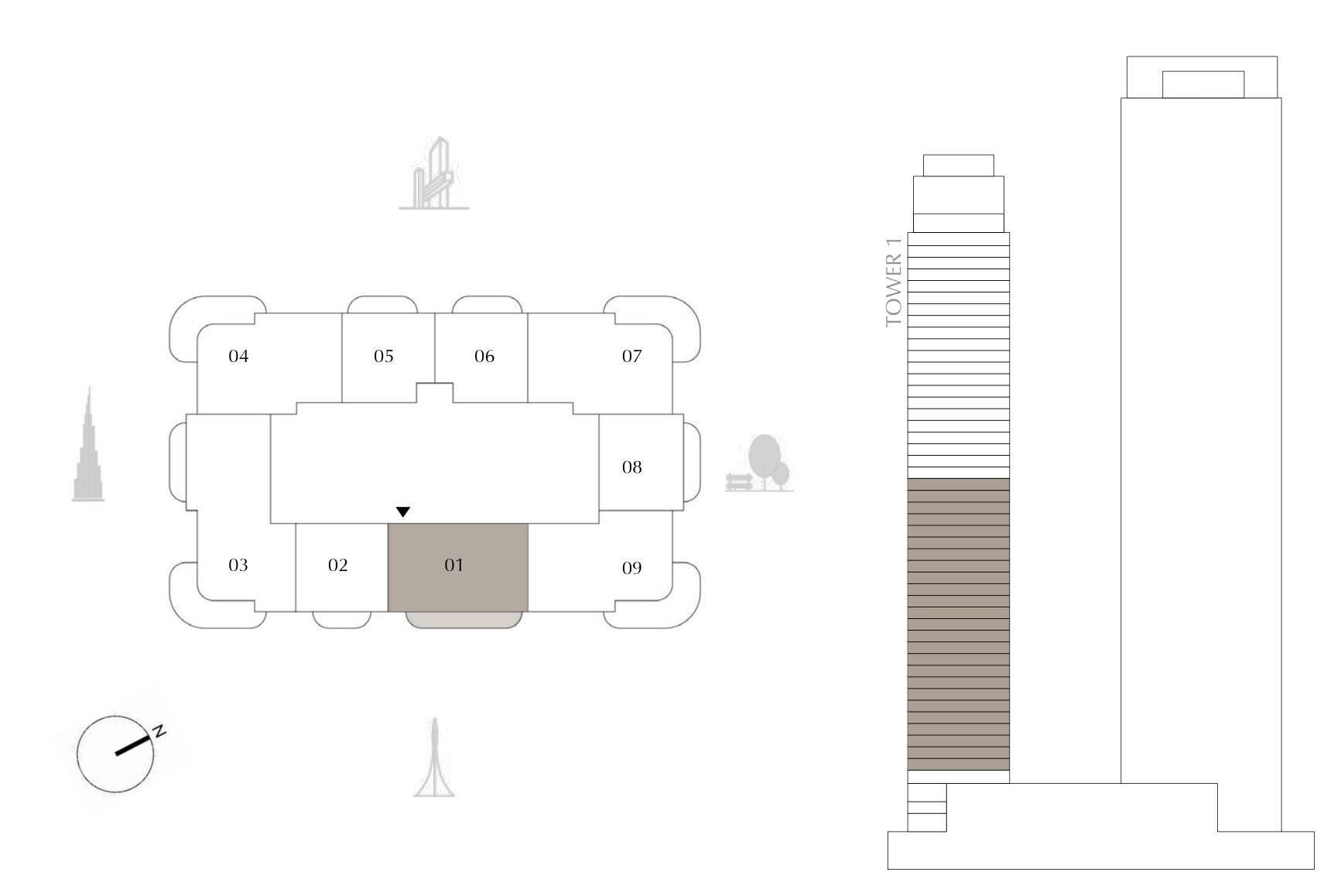
164.58 SQ.FT.

TOTAL AREA

BALCONY AREA

1,170.79 SQ.FT.

KEY PLAN




FLOOR PLAN 1. All dimensions are in imperial and metric, and measured from finish to finish excluding construction tolerances. 2. All materials, dimensions, and drawings are approximate only. 3. Information is subject to change without notice, at developer's absolute discretion. 4. Actual area may vary from the stated area. 5. Drawings not to scale. 6. All images used are for illustrative purposes only and do not represent the actual size, features, specifications, fittings, and furnishings. 7. The developer reserves the right to make revisions / alterations, at it's absolute discretion, without any liability whatsoever.

93.48 SQ.M.

15.29 SQ.M.

108.77 SQ.M.







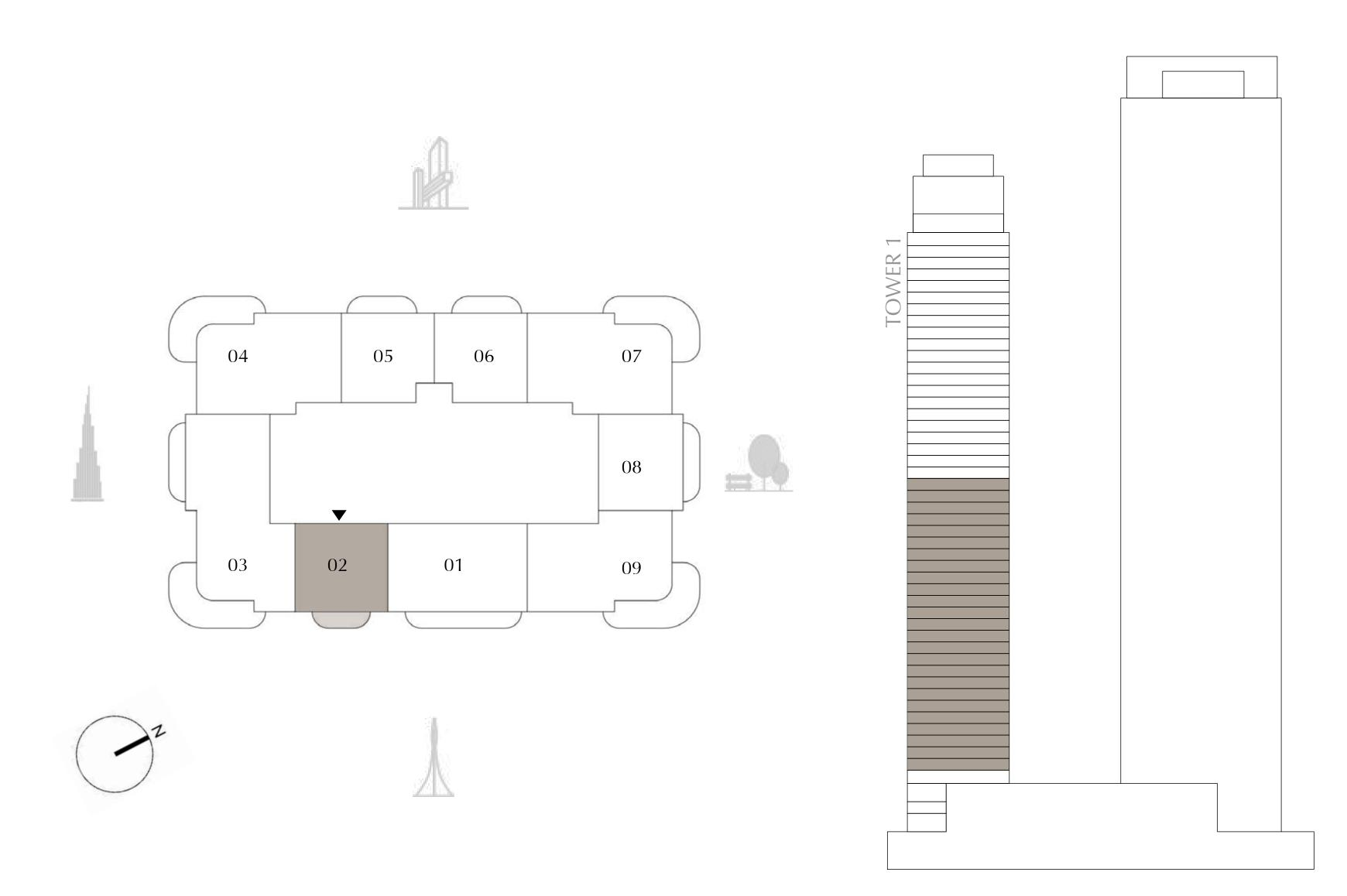
DIFC Views

TOWER 1 1 BEDROOM

LEVELS 04 - 28 UNIT 02

| SUITE AREA | 684.80 SQ.FT. |
|--------------|---------------|
| BALCONY AREA | 77.72 SQ.FT. |
| TOTAL AREA | 762.52 SQ.FT. |

KEY PLAN




FLOOR PLAN 1. All dimensions are in imperial and metric, and measured from finish to finish excluding construction tolerances. 2. All materials, dimensions, and drawings are approximate only. 3. Information is subject to change without notice, at developer's absolute discretion. 4. Actual area may vary from the stated area. 5. Drawings not to scale. 6. All images used are for illustrative purposes only and do not represent the actual size, features, specifications, fittings, and furnishings. 7. The developer reserves the right to make revisions / alterations, at it's absolute discretion, without any liability whatsoever.

63.62 SQ.M.

7.22 SQ.M.

70.84 SQ.M.







DIFC Views

TOWER 1 3 BEDROOM

LEVELS 04 - 28 UNIT 03

SUITE AREA

1,424.50 SQ.FT.

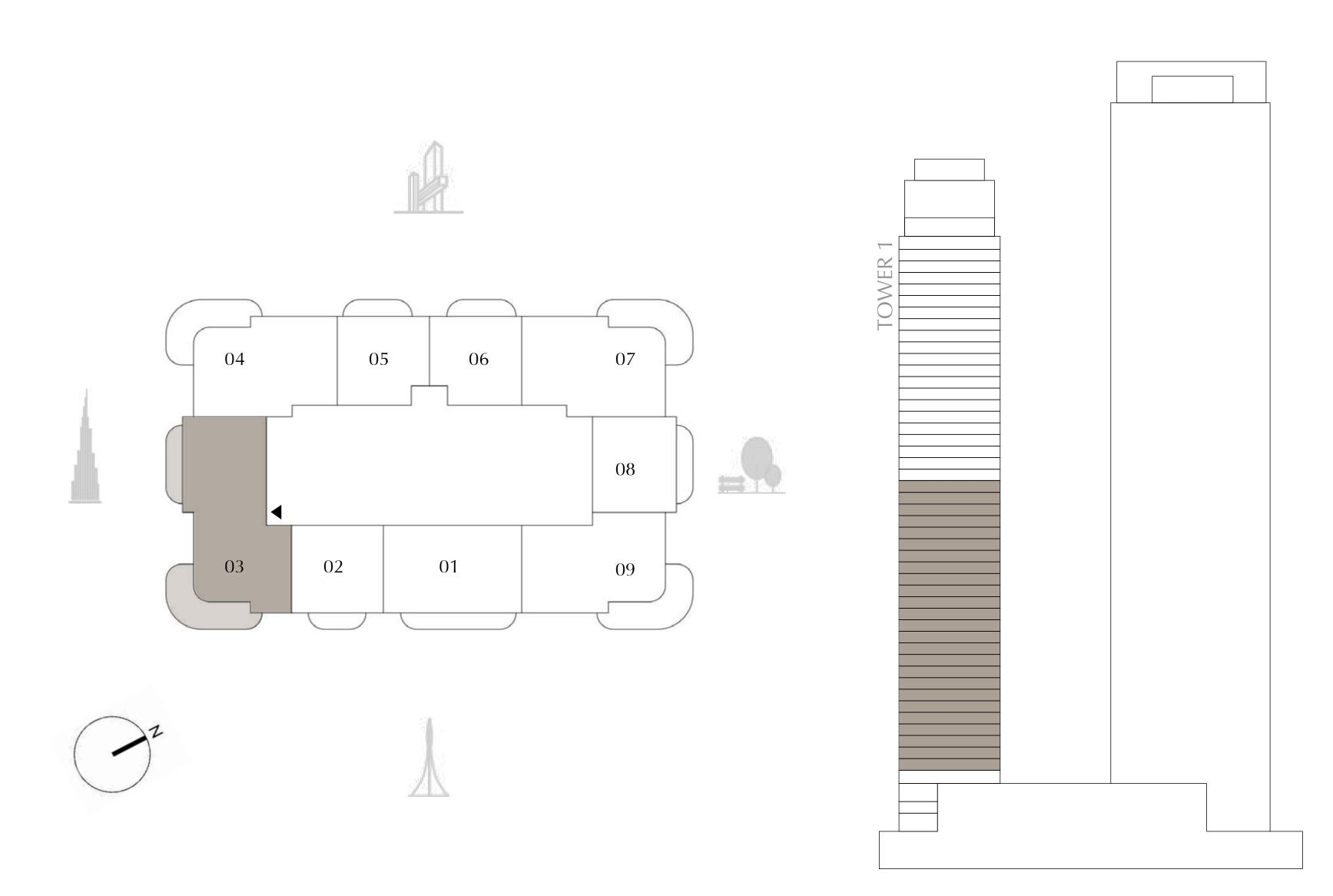
BALCONY AREA

TOTAL AREA

401.82 SQ.FT.

1,826.32 SQ.FT.

KEY PLAN



FLOOR PLAN 1. All dimensions are in imperial and metric, and measured from finish to finish excluding construction tolerances. 2. All materials, dimensions, and drawings are approximate only. 3. Information is subject to change without notice, at developer's absolute discretion. 4. Actual area may vary from the stated area. 5. Drawings not to scale. 6. All images used are for illustrative purposes only and do not represent the actual size, features, specifications, fittings, and furnishings. 7. The developer reserves the right to make revisions / alterations, at it's absolute discretion, without any liability whatsoever.



37.33 SQ.M.

169.67 SQ.M.







DIFC Views

TOWER 1 2 BEDROOM

LEVELS 04 - 28 UNIT 04

SUITE AREA

1,115.57 SQ.FT.

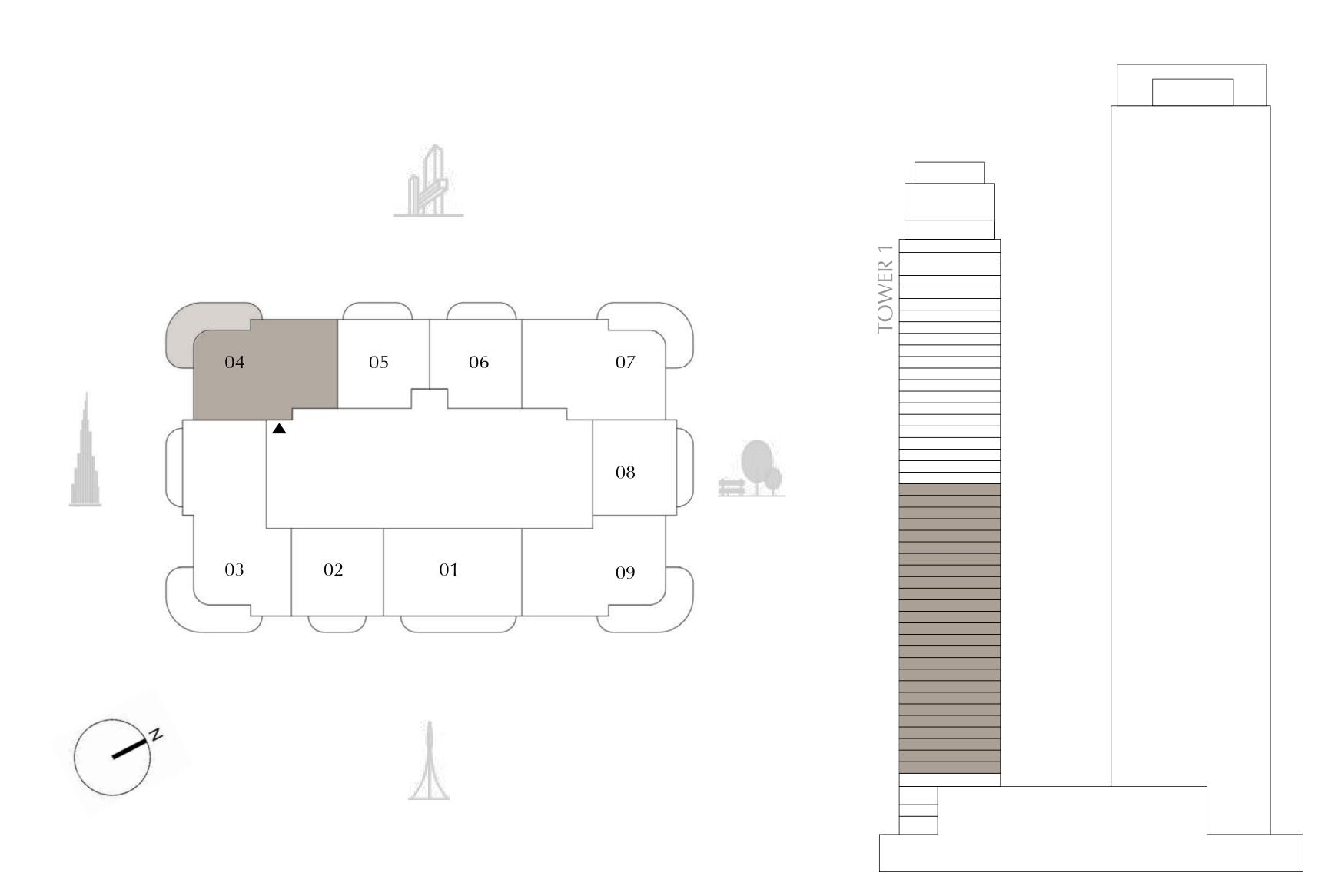
BALCONY AREA

TOTAL AREA

293.21 SQ.FT.

1,408.78 SQ.FT.

KEY PLAN



FLOOR PLAN 1. All dimensions are in imperial and metric, and measured from finish to finish excluding construction tolerances. 2. All materials, dimensions, and drawings are approximate only. 3. Information is subject to change without notice, at developer's absolute discretion. 4. Actual area may vary from the stated area. 5. Drawings not to scale. 6. All images used are for illustrative purposes only and do not represent the actual size, features, specifications, fittings, and furnishings. 7. The developer reserves the right to make revisions / alterations, at it's absolute discretion, without any liability whatsoever.



- 103.64 SQ.M.
- 27.24 SQ.M.
- 130.88 SQ.M.





$\Lambda DDRESS$ RESIDENCES ΖΑΒΕΕΙ

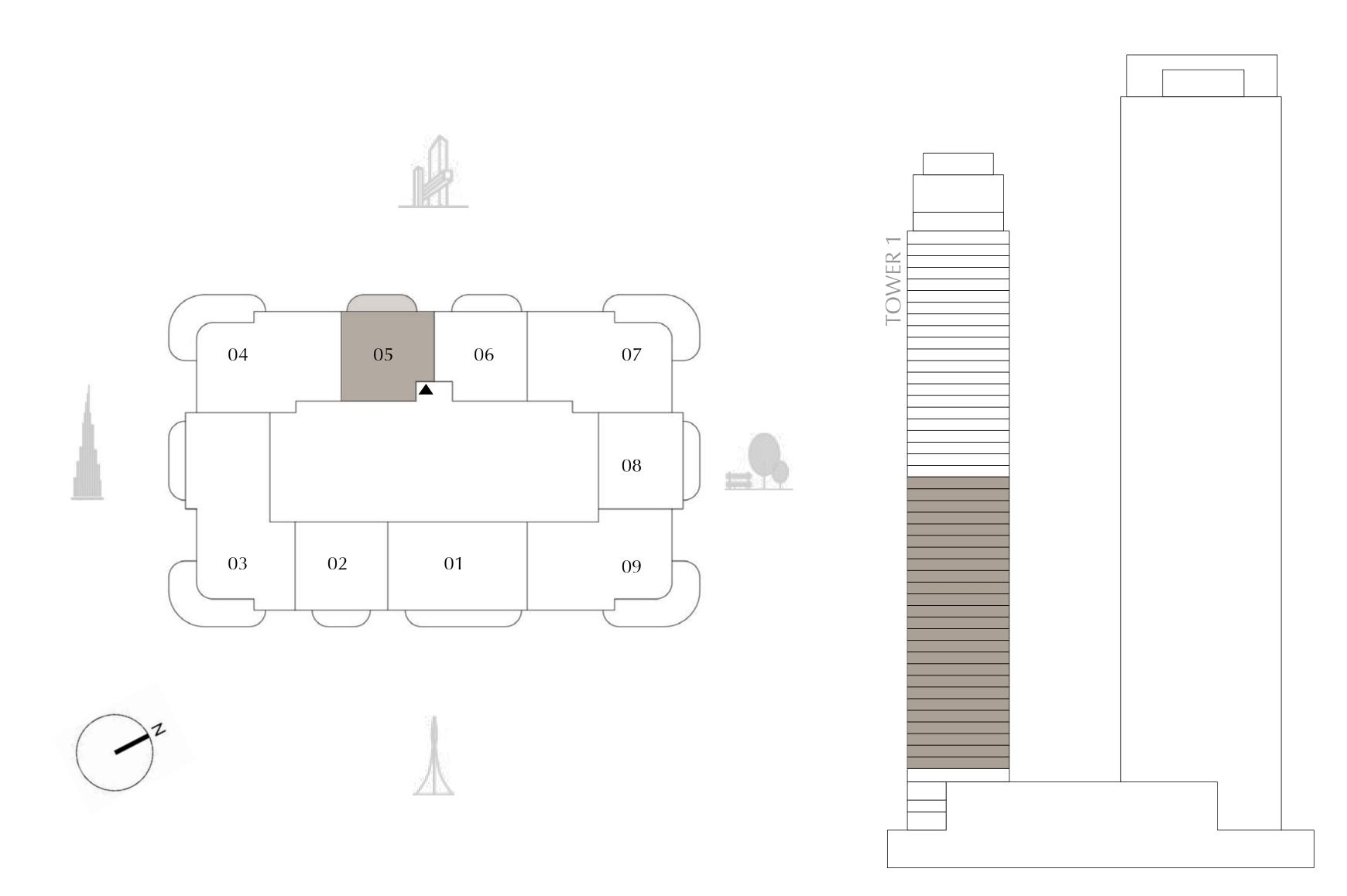
DIFC Views

TOWER 1 BEDROOM

UNIT 05 LEVELS 04 - 28

SUITE AREA 644.54 SQ.FT. BALCONY AREA 94.83 SQ.FT. TOTAL AREA 739.37 SQ.FT.

KEY PLAN



7. The developer reserves the right to make revisions / alterations, at it's absolute discretion, without any liability whatsoever.

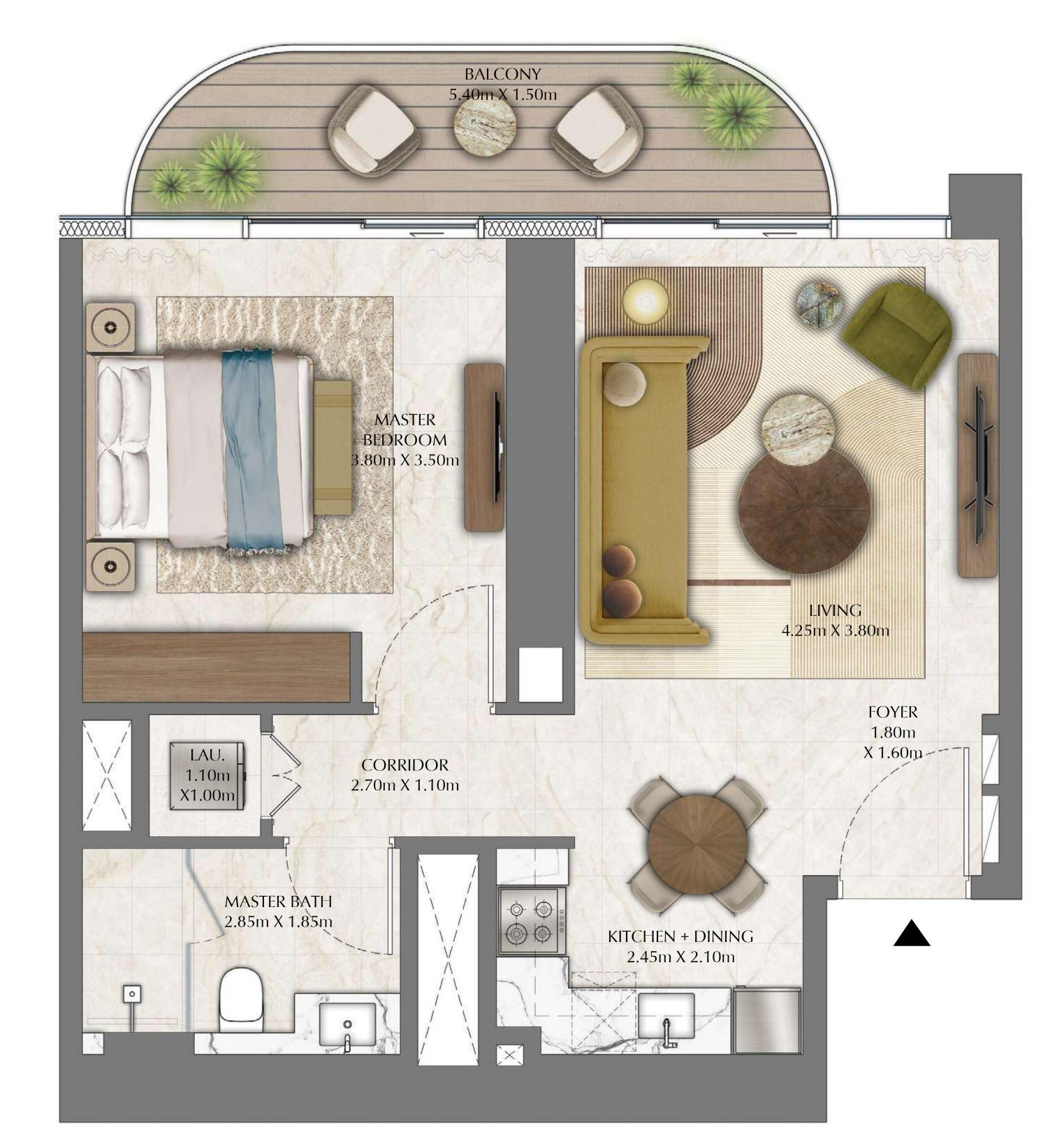
59.88 SQ.M.

8.81 SQ.M.

68.69 SQ.M.

KEY SECTION

FLOOR PLAN 1. All dimensions are in imperial and metric, and measured from finish to finish excluding construction tolerances. 2. All materials, dimensions, and drawings are approximate only. 3. Information is subject to change without notice, at developer's absolute discretion. 4. Actual area may vary from the stated area. 5. Drawings not to scale. 6. All images used are for illustrative purposes only and do not represent the actual size, features, specifications, fittings, and furnishings.







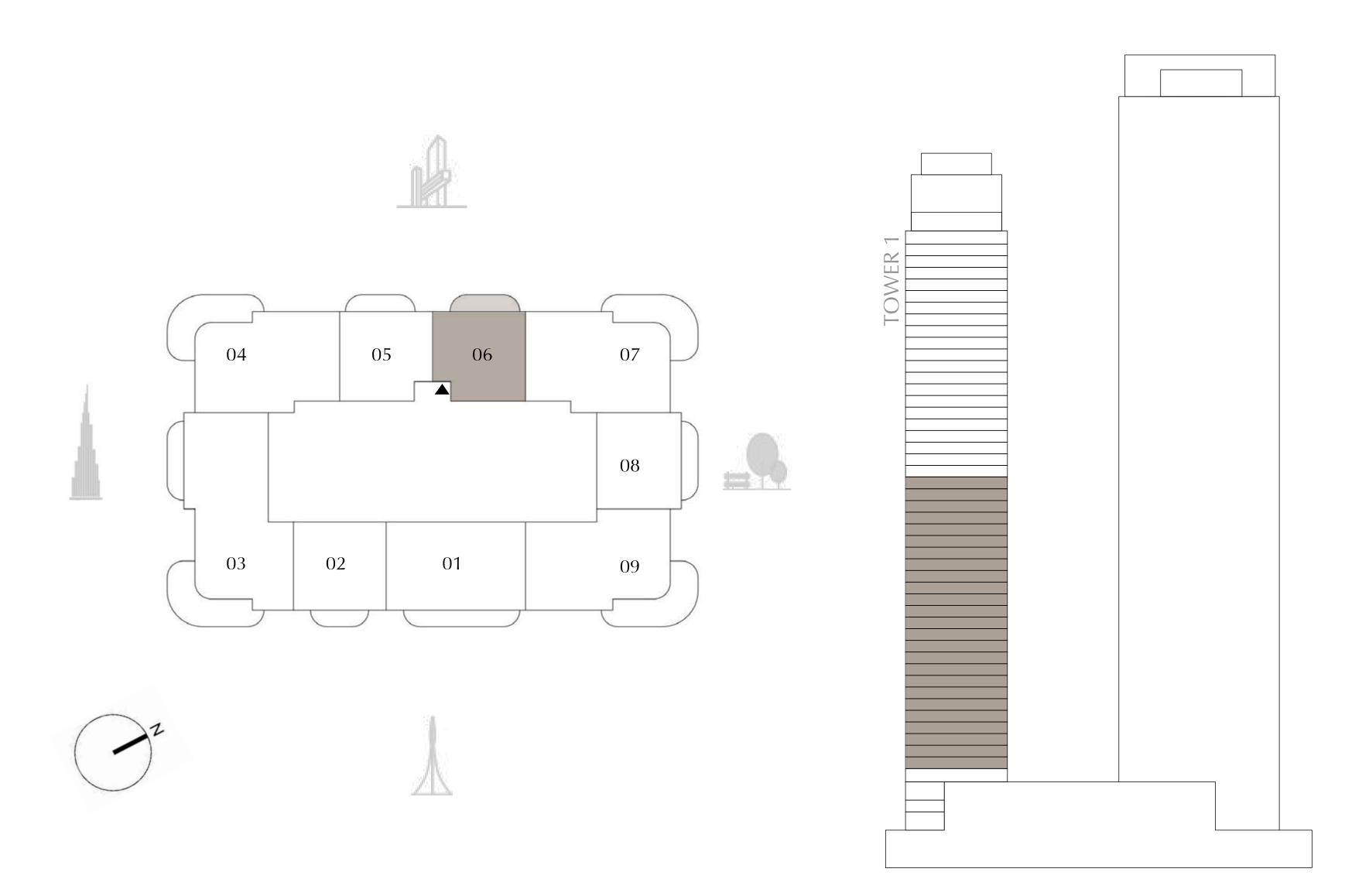
DIFC Views

TOWER 1 1 BEDROOM

LEVELS 04 - 28 UNIT 06

SUITE AREA644.54 SQ.FT.BALCONY AREA94.83 SQ.FT.TOTAL AREA739.37 SQ.FT.

KEY PLAN



FLOOR PLAN 1. All dimensions are in imperial and metric, and measured from finish to finish excluding construction tolerances. 2. All materials, dimensions, and drawings are approximate only. 3. Information is subject to change without notice, at developer's absolute discretion. 4. Actual area may vary from the stated area. 5. Drawings not to scale. 6. All images used are for illustrative purposes only and do not represent the actual size, features, specifications, fittings, and furnishings. 7. The developer reserves the right to make revisions / alterations, at it's absolute discretion, without any liability whatsoever.

59.88 SQ.M.

8.81 SQ.M.

68.69 SQ.M.







DIFC Views

TOWER 1 2 BEDROOM

LEVELS 04 - 28 UNIT 07

SUITE AREA

1,116.22 SQ.FT.

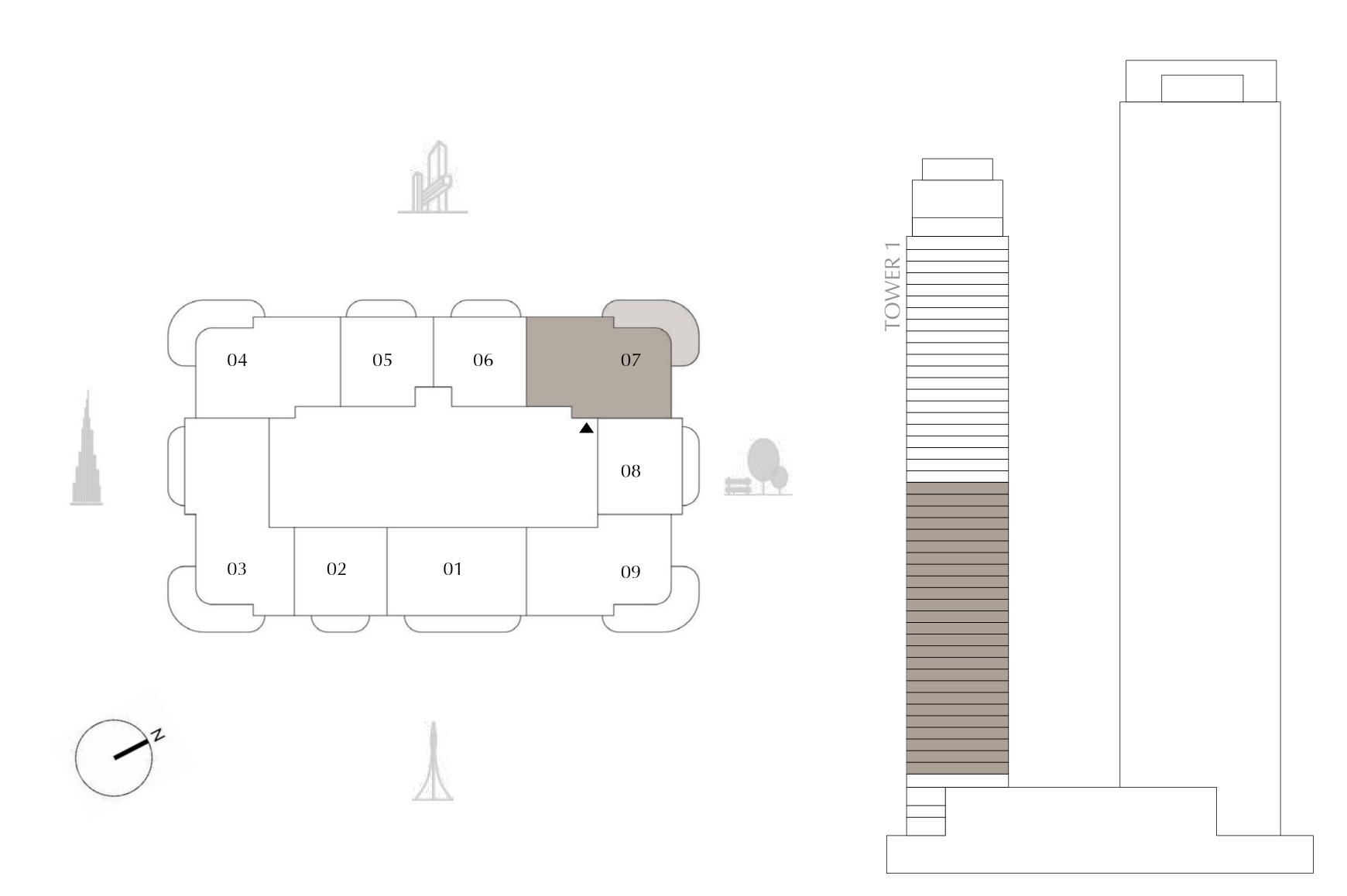
BALCONY AREA

TOTAL AREA

293.21 SQ.FT.

1,409.43 SQ.FT.

KEY PLAN



FLOOR PLAN 1. All dimensions are in imperial and metric, and measured from finish to finish excluding construction tolerances. 2. All materials, dimensions, and drawings are approximate only. 3. Information is subject to change without notice, at developer's absolute discretion. 4. Actual area may vary from the stated area. 5. Drawings not to scale. 6. All images used are for illustrative purposes only and do not represent the actual size, features, specifications, fittings, and furnishings. 7. The developer reserves the right to make revisions / alterations, at it's absolute discretion, without any liability whatsoever.

103.70 SQ.M.

27.24 SQ.M.

130.94 SQ.M.







DIFC Views

TOWER 1 1 BEDROOM

LEVELS 04 - 28 UNIT 08

SUITE AREA

671.88 SQ.FT.

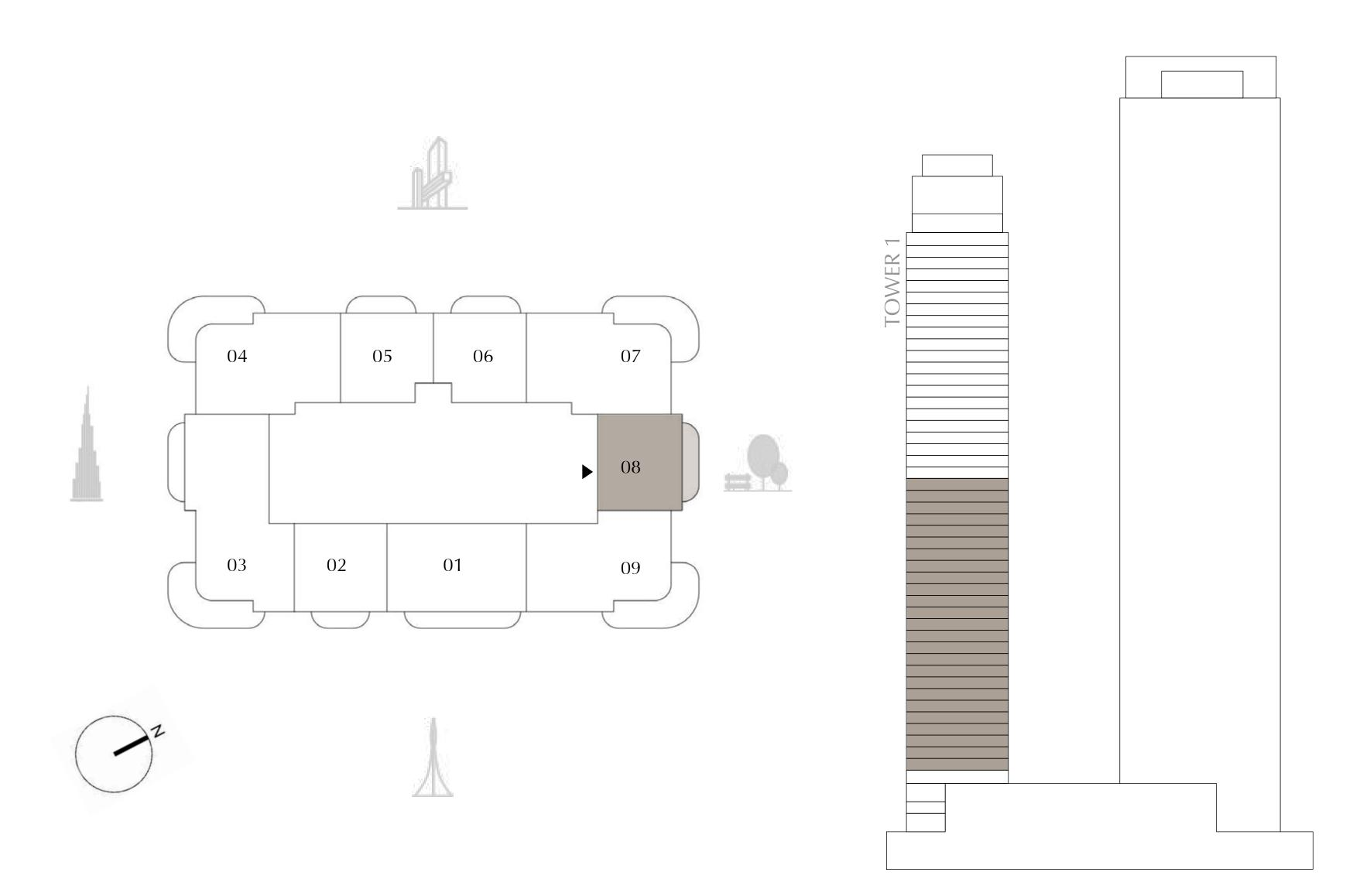
BALCONY AREA

TOTAL AREA

108.50 SQ.FT.

780.38 SQ.FT.

KEY PLAN

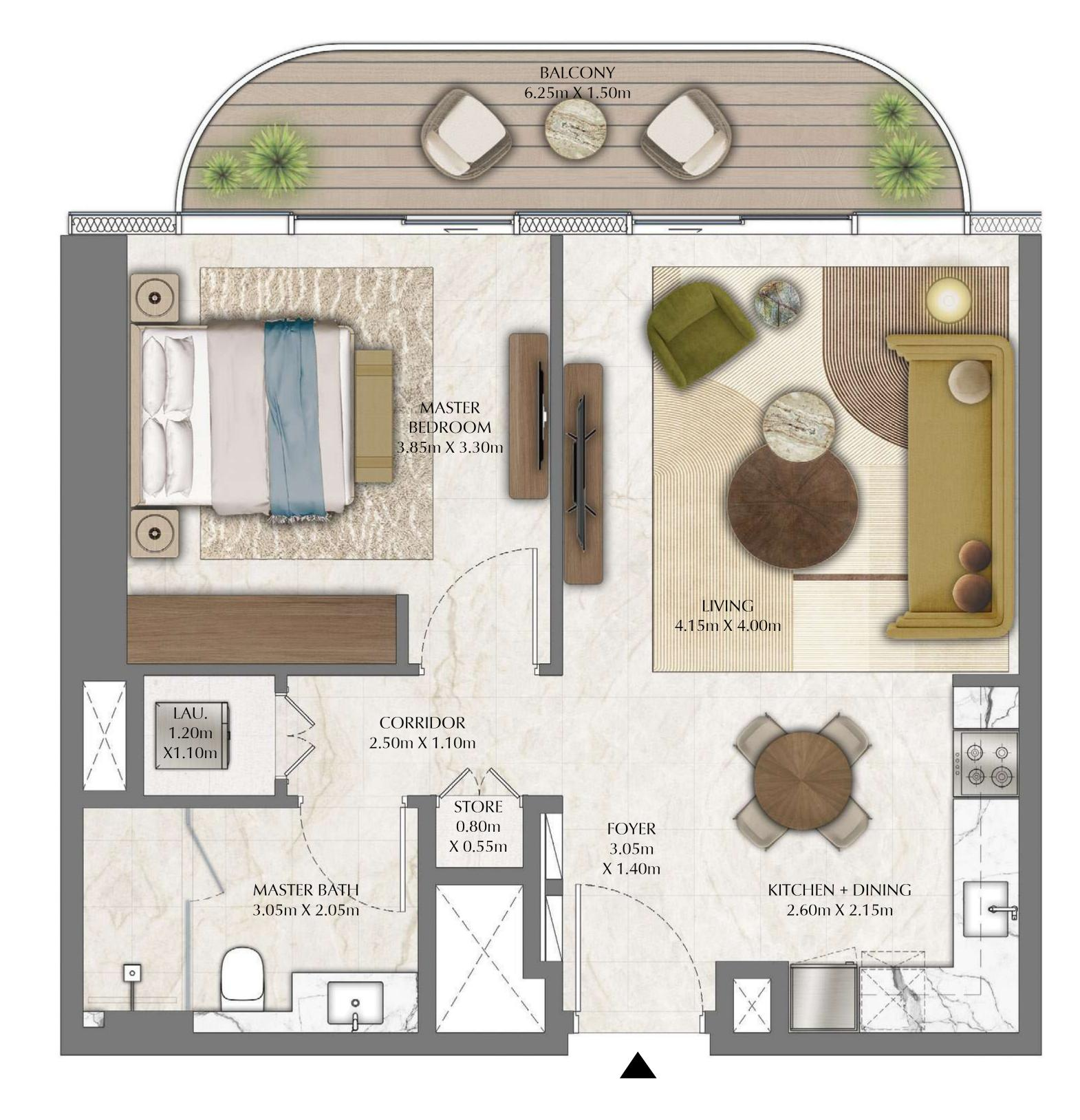


FLOOR PLAN 1. All dimensions are in imperial and metric, and measured from finish to finish excluding construction tolerances. 2. All materials, dimensions, and drawings are approximate only. 3. Information is subject to change without notice, at developer's absolute discretion. 4. Actual area may vary from the stated area. 5. Drawings not to scale. 6. All images used are for illustrative purposes only and do not represent the actual size, features, specifications, fittings, and furnishings. 7. The developer reserves the right to make revisions / alterations, at it's absolute discretion, without any liability whatsoever.

62.42 SQ.M.

10.08 SQ.M.

72.50 SQ.M.







DIFC Views

TOWER 1 2 BEDROOM

LEVELS 04 - 28 UNIT 09

SUITE AREA

1,096.41 SQ.FT.

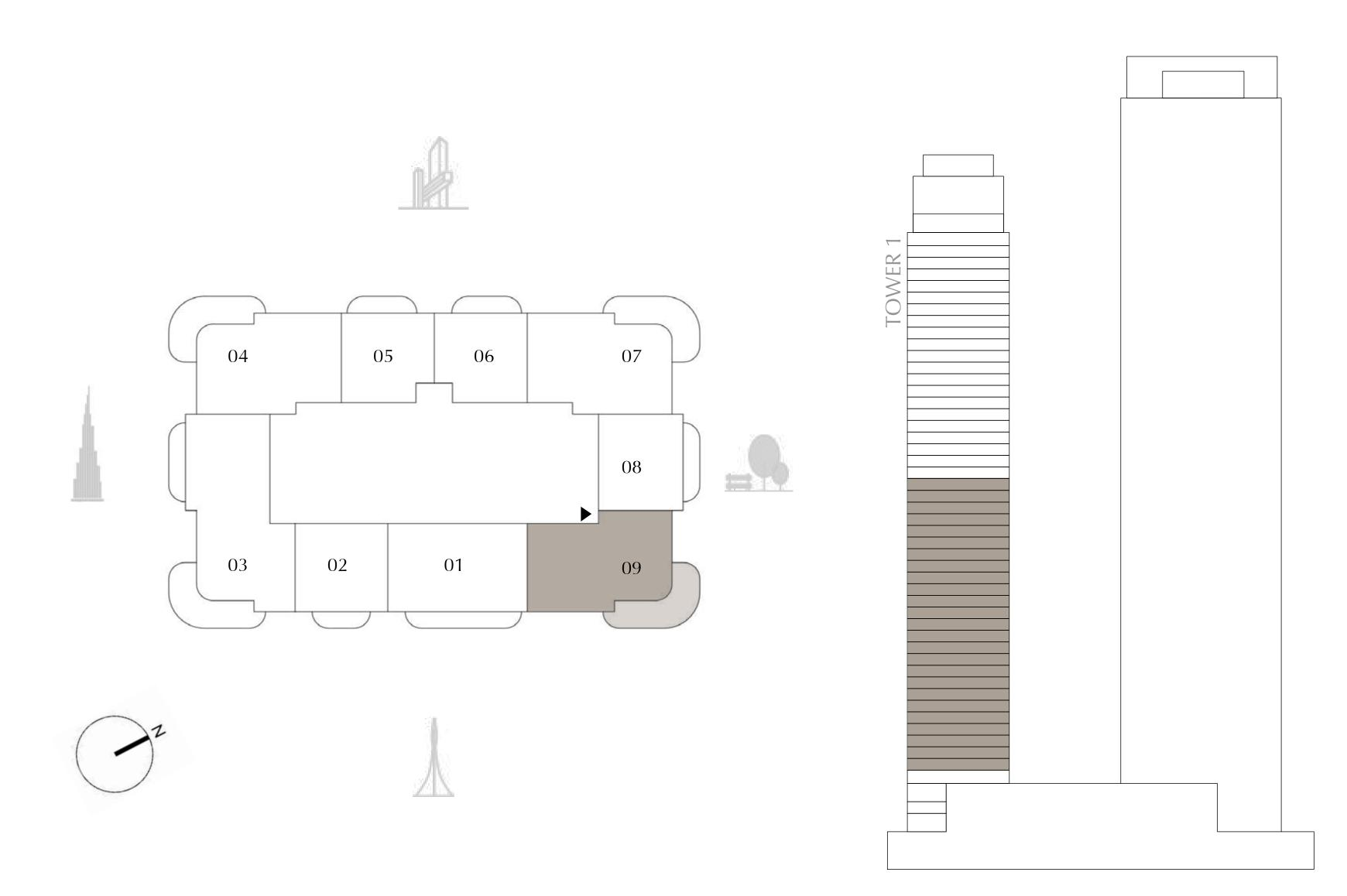
BALCONY AREA

TOTAL AREA

293.21 SQ.FT.

1,389.62 SQ.FT.

KEY PLAN



FLOOR PLAN 1. All dimensions are in imperial and metric, and measured from finish to finish excluding construction tolerances. 2. All materials, dimensions, and drawings are approximate only. 3. Information is subject to change without notice, at developer's absolute discretion. 4. Actual area may vary from the stated area. 5. Drawings not to scale. 6. All images used are for illustrative purposes only and do not represent the actual size, features, specifications, fittings, and furnishings. 7. The developer reserves the right to make revisions / alterations, at it's absolute discretion, without any liability whatsoever.

101.86 SQ.M.

27.24 SQ.M.

129.10 SQ.M.







DIFC Views

TOWER 1 2 BEDROOM

LEVEL 29

UNIT 01

SUITE AREA

BALCONY AREA

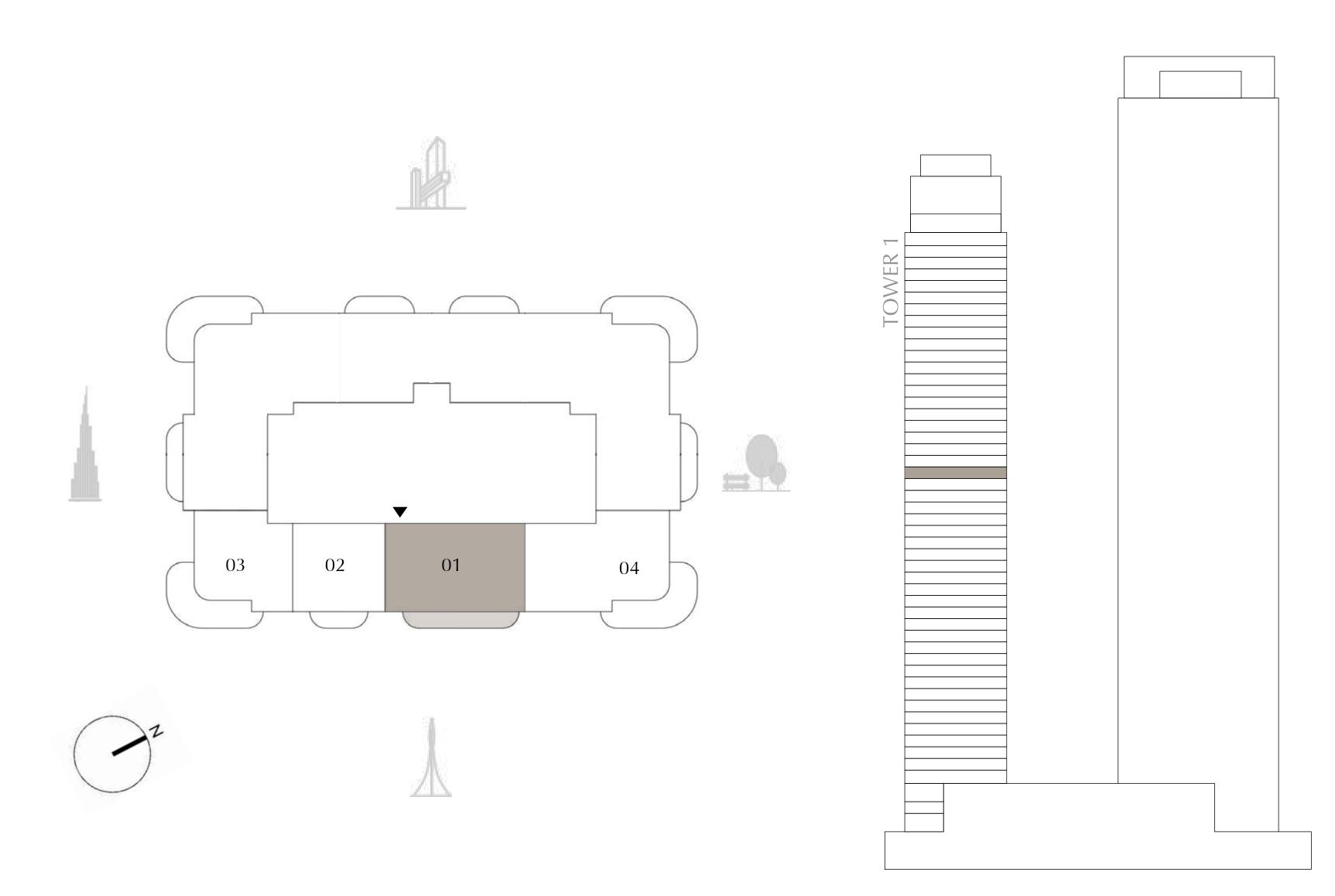
TOTAL AREA

1,008.90 SQ.FT.

164.47 SQ.FT.

1,173.37 SQ.FT.

KEY PLAN




FLOOR PLAN 1. All dimensions are in imperial and metric, and measured from finish to finish excluding construction tolerances. 2. All materials, dimensions, and drawings are approximate only. 3. Information is subject to change without notice, at developer's absolute discretion. 4. Actual area may vary from the stated area. 5. Drawings not to scale. 6. All images used are for illustrative purposes only and do not represent the actual size, features, specifications, fittings, and furnishings. 7. The developer reserves the right to make revisions / alterations, at it's absolute discretion, without any liability whatsoever.

93.73 SQ.M.

15.28 SQ.M.

109.01 SQ.M.







DIFC Views

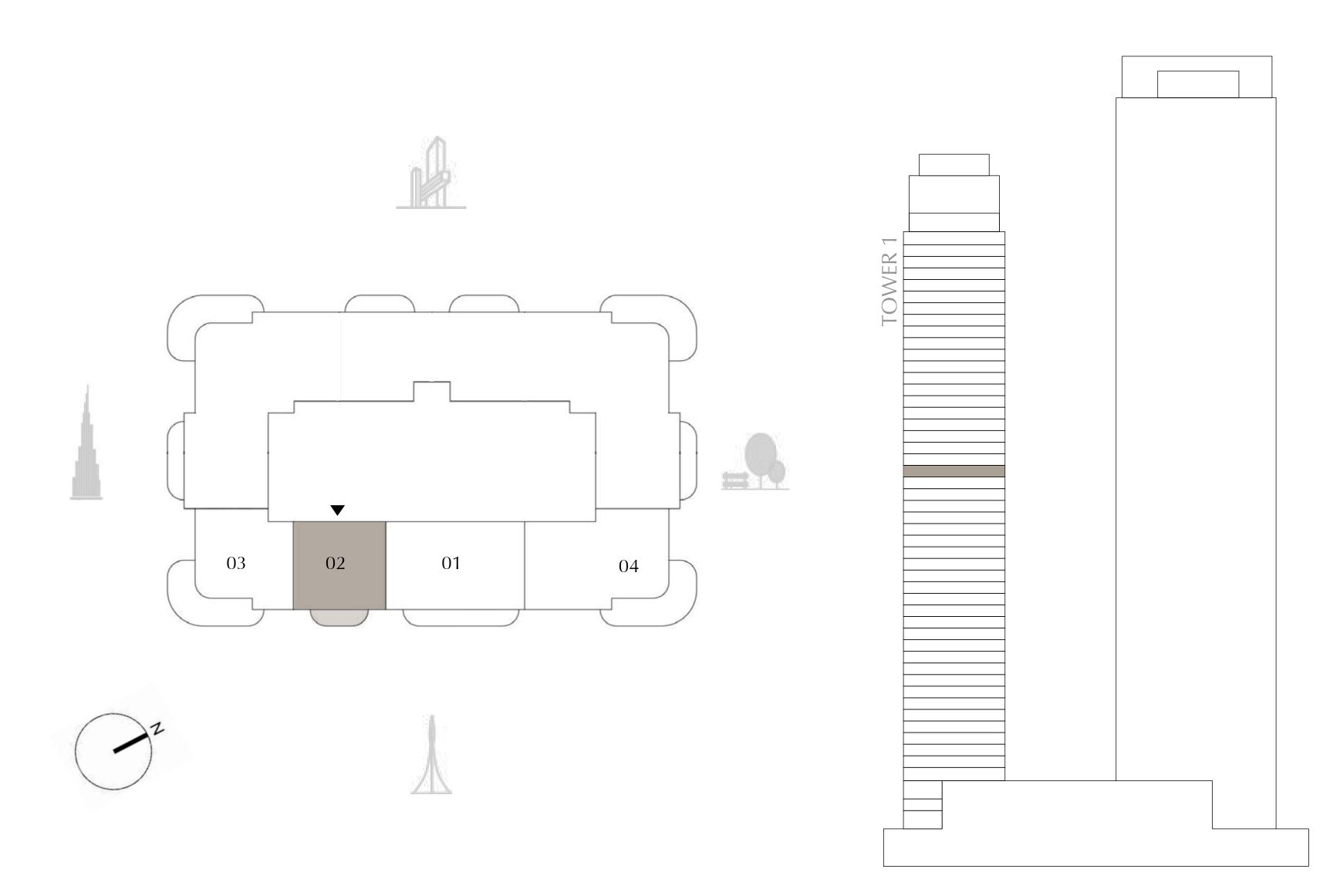
TOWER 1 1 BEDROOM

LEVEL 29

UNIT 02

| SUITE AREA | 687.28 SQ.FT. |
|--------------|---------------|
| BALCONY AREA | 77.72 SQ.FT. |
| TOTAL AREA | 765.00 SQ.FT. |

KEY PLAN




FLOOR PLAN 1. All dimensions are in imperial and metric, and measured from finish to finish excluding construction tolerances. 2. All materials, dimensions, and drawings are approximate only. 3. Information is subject to change without notice, at developer's absolute discretion. 4. Actual area may vary from the stated area. 5. Drawings not to scale. 6. All images used are for illustrative purposes only and do not represent the actual size, features, specifications, fittings, and furnishings. 7. The developer reserves the right to make revisions / alterations, at it's absolute discretion, without any liability whatsoever.

63.85 SQ.M.

7.22 SQ.M.

71.07 SQ.M.







DIFC Views

TOWER 1 1 BEDROOM

LEVEL 29

UNIT 03

SUITE AREA

BALCONY AREA

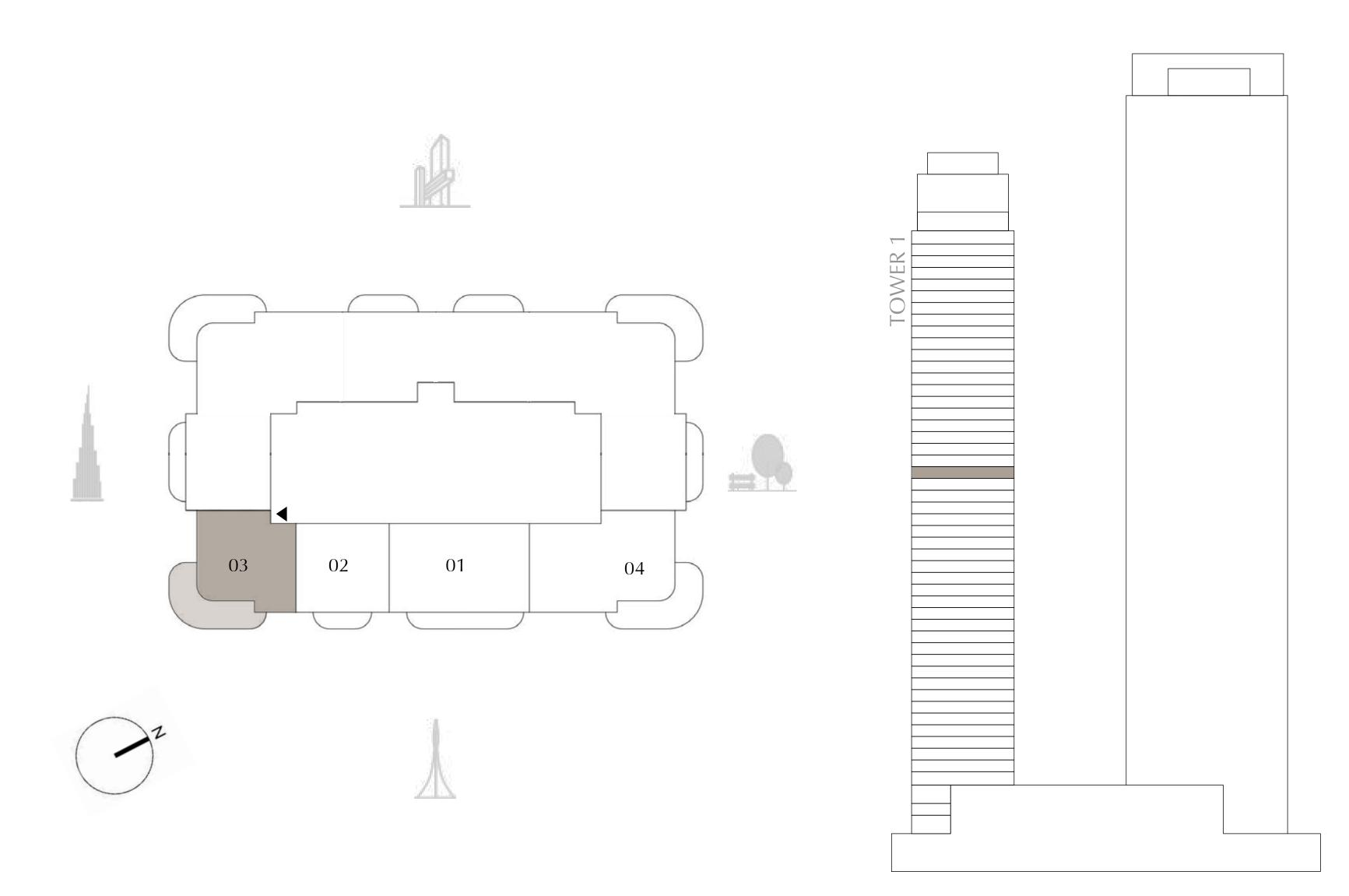
TOTAL AREA

766.39 SQ.FT.

293.21 SQ.FT.

1,059.60 SQ.FT.

KEY PLAN



FLOOR PLAN 1. All dimensions are in imperial and metric, and measured from finish to finish excluding construction tolerances. 2. All materials, dimensions, and drawings are approximate only. 3. Information is subject to change without notice, at developer's absolute discretion. 4. Actual area may vary from the stated area. 5. Drawings not to scale. 6. All images used are for illustrative purposes only and do not represent the actual size, features, specifications, fittings, and furnishings. 7. The developer reserves the right to make revisions / alterations, at it's absolute discretion, without any liability whatsoever.

71.20 SQ.M.

27.24 SQ.M.

98.44 SQ.M.







DIFC Views

TOWER 1 2 BEDROOM

LEVEL 29

UNIT 04

SUITE AREA

293.21 SQ.FT.

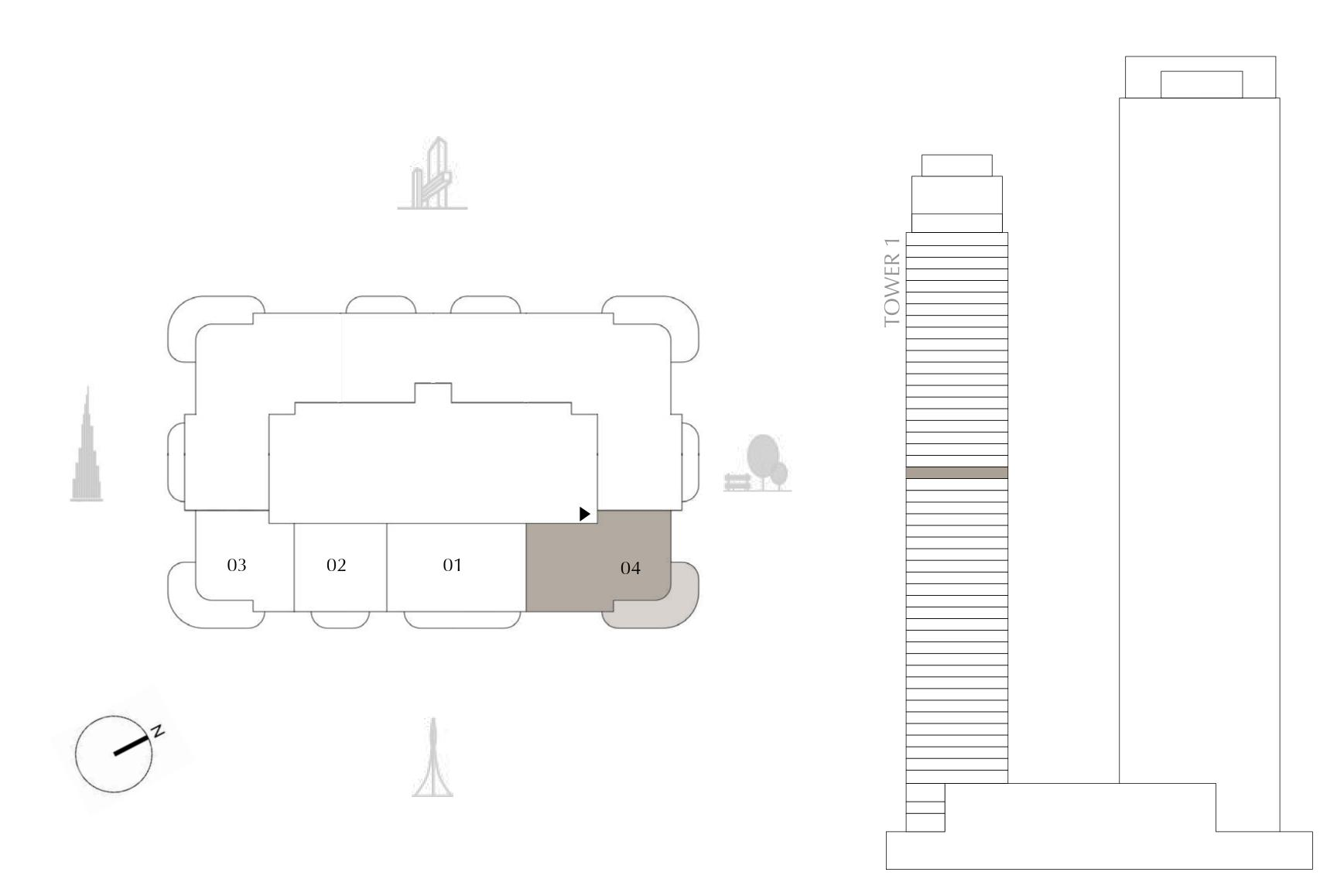
1,098.13 SQ.FT.

BALCONY AREA

TOTAL AREA

1,391.34 SQ.FT.

KEY PLAN



FLOOR PLAN 1. All dimensions are in imperial and metric, and measured from finish to finish excluding construction tolerances. 2. All materials, dimensions, and drawings are approximate only. 3. Information is subject to change without notice, at developer's absolute discretion. 4. Actual area may vary from the stated area. 5. Drawings not to scale. 6. All images used are for illustrative purposes only and do not represent the actual size, features, specifications, fittings, and furnishings. 7. The developer reserves the right to make revisions / alterations, at it's absolute discretion, without any liability whatsoever.

102.02 SQ.M.

27.24 SQ.M.

129.26 SQ.M.







DIFC Views

TOWER 1 2 BEDROOM

LEVELS 31 - 49 UNIT 01

SUITE AREA

1,006.21 SQ.FT.

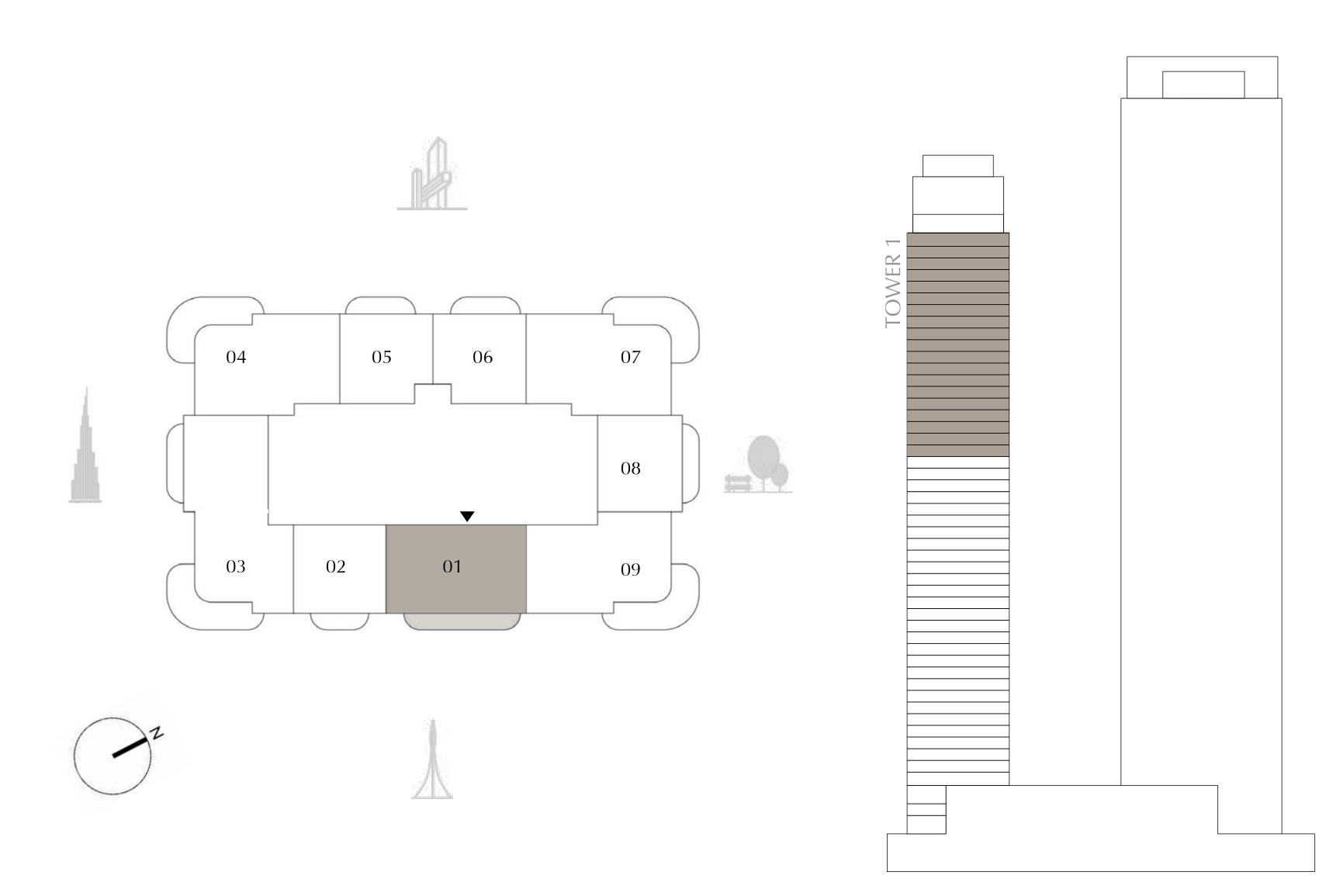
BALCONY AREA

TOTAL AREA

164.58 SQ.FT.

1,170.79 SQ.FT.

KEY PLAN

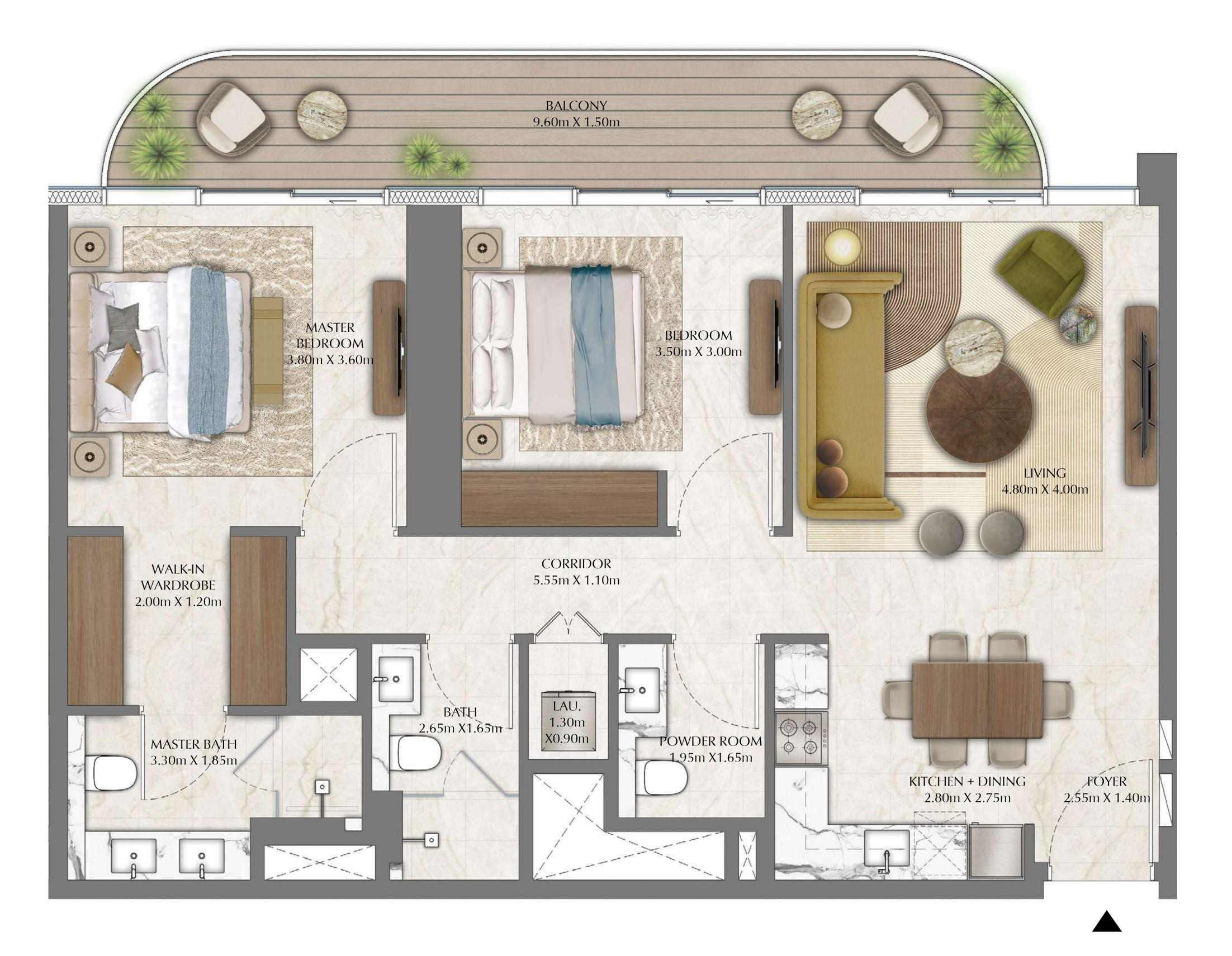


FLOOR PLAN 1. All dimensions are in imperial and metric, and measured from finish to finish excluding construction tolerances. 2. All materials, dimensions, and drawings are approximate only. 3. Information is subject to change without notice, at developer's absolute discretion. 4. Actual area may vary from the stated area. 5. Drawings not to scale. 6. All images used are for illustrative purposes only and do not represent the actual size, features, specifications, fittings, and furnishings. 7. The developer reserves the right to make revisions / alterations, at it's absolute discretion, without any liability whatsoever.

93.48 SQ.M.

15.29 SQ.M.

108.77 SQ.M.







ADDRESSRESIDENCES ΖΑΒΕΕΙ

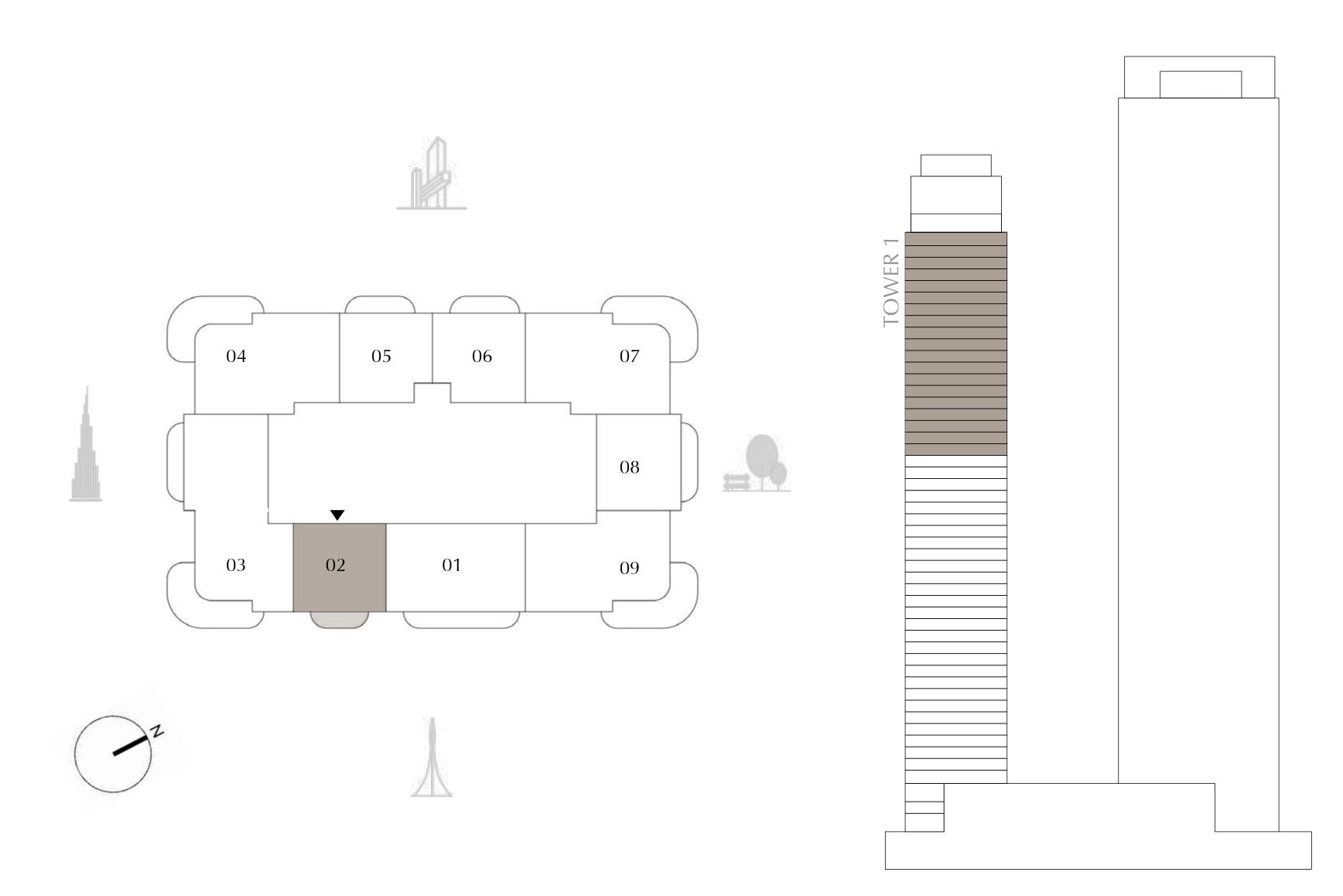
DIFC Views

TOWER 1 BEDROOM

LEVELS 31 - 49 UNIT 02

| SUITE AREA | 684.80 SQ.FT. |
|--------------|---------------|
| BALCONY AREA | 77.72 SQ.FT. |
| TOTAL AREA | 762.52 SQ.FT. |

KEY PLAN



7. The developer reserves the right to make revisions / alterations, at it's absolute discretion, without any liability whatsoever.


63.62 SQ.M.

7.22 SQ.M.

70.84 SQ.M.

KEY SECTION

FLOOR PLAN 1. All dimensions are in imperial and metric, and measured from finish to finish excluding construction tolerances. 2. All materials, dimensions, and drawings are approximate only. 3. Information is subject to change without notice, at developer's absolute discretion. 4. Actual area may vary from the stated area. 5. Drawings not to scale. 6. All images used are for illustrative purposes only and do not represent the actual size, features, specifications, fittings, and furnishings.







$\Lambda DDRESS$ RESIDENCES ΖΑΒΕΕΙ

DIFC Views

TOWER 1 3 BEDROOM

LEVELS 31 - 49 UNIT 03

SUITE AREA

1,424.50 SQ.FT.

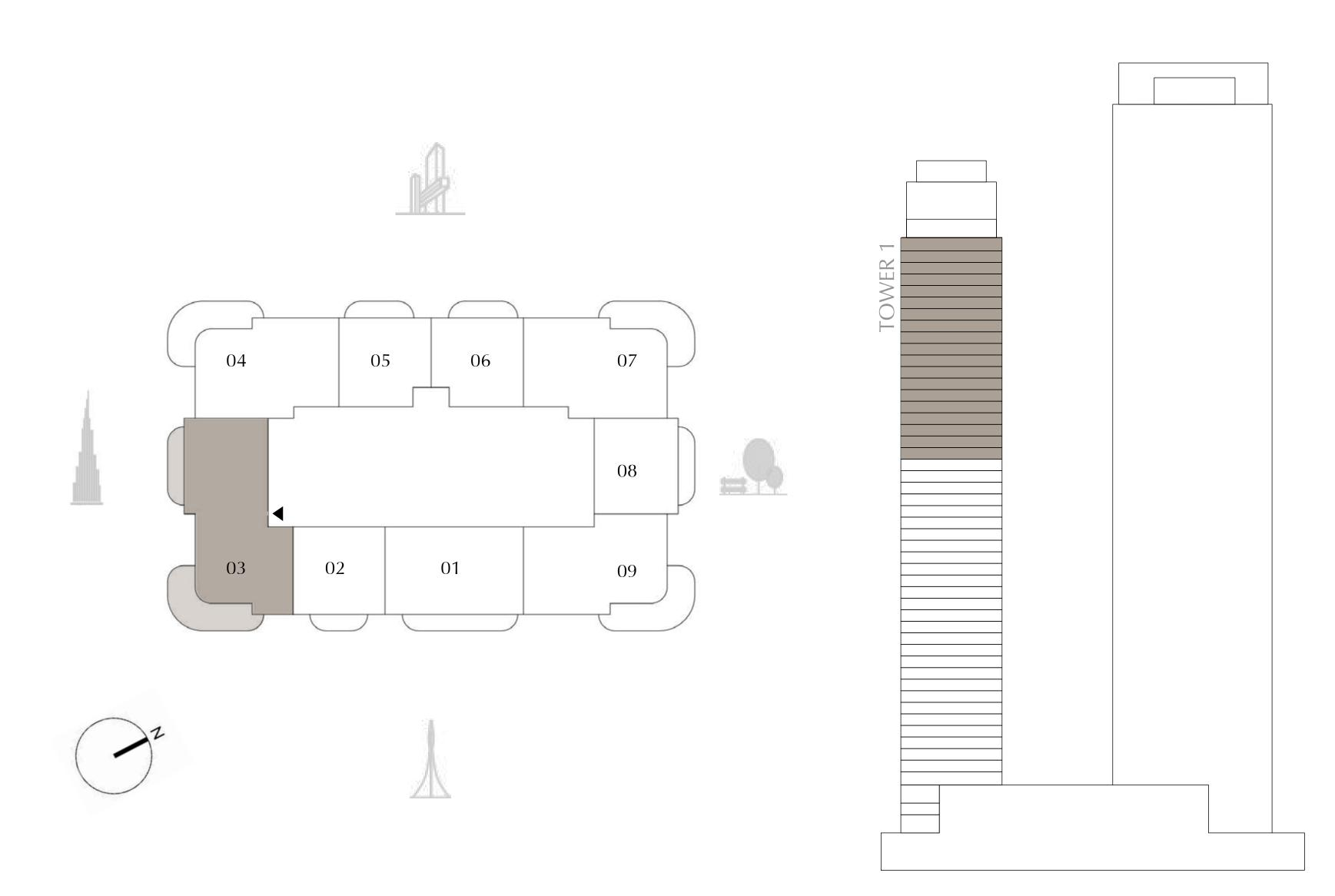
BALCONY AREA

TOTAL AREA

1,826.32 SQ.FT.

401.82 SQ.FT.

KEY PLAN



7. The developer reserves the right to make revisions / alterations, at it's absolute discretion, without any liability whatsoever.



37.33 SQ.M.

169.67 SQ.M.

KEY SECTION



FLOOR PLAN 1. All dimensions are in imperial and metric, and measured from finish to finish excluding construction tolerances. 2. All materials, dimensions, and drawings are approximate only. 3. Information is subject to change without notice, at developer's absolute discretion. 4. Actual area may vary from the stated area. 5. Drawings not to scale. 6. All images used are for illustrative purposes only and do not represent the actual size, features, specifications, fittings, and furnishings.





DIFC Views

TOWER 1 2 BEDROOM

LEVELS 31 - 49 UNIT 04

SUITE AREA

1,113.10 SQ.FT.

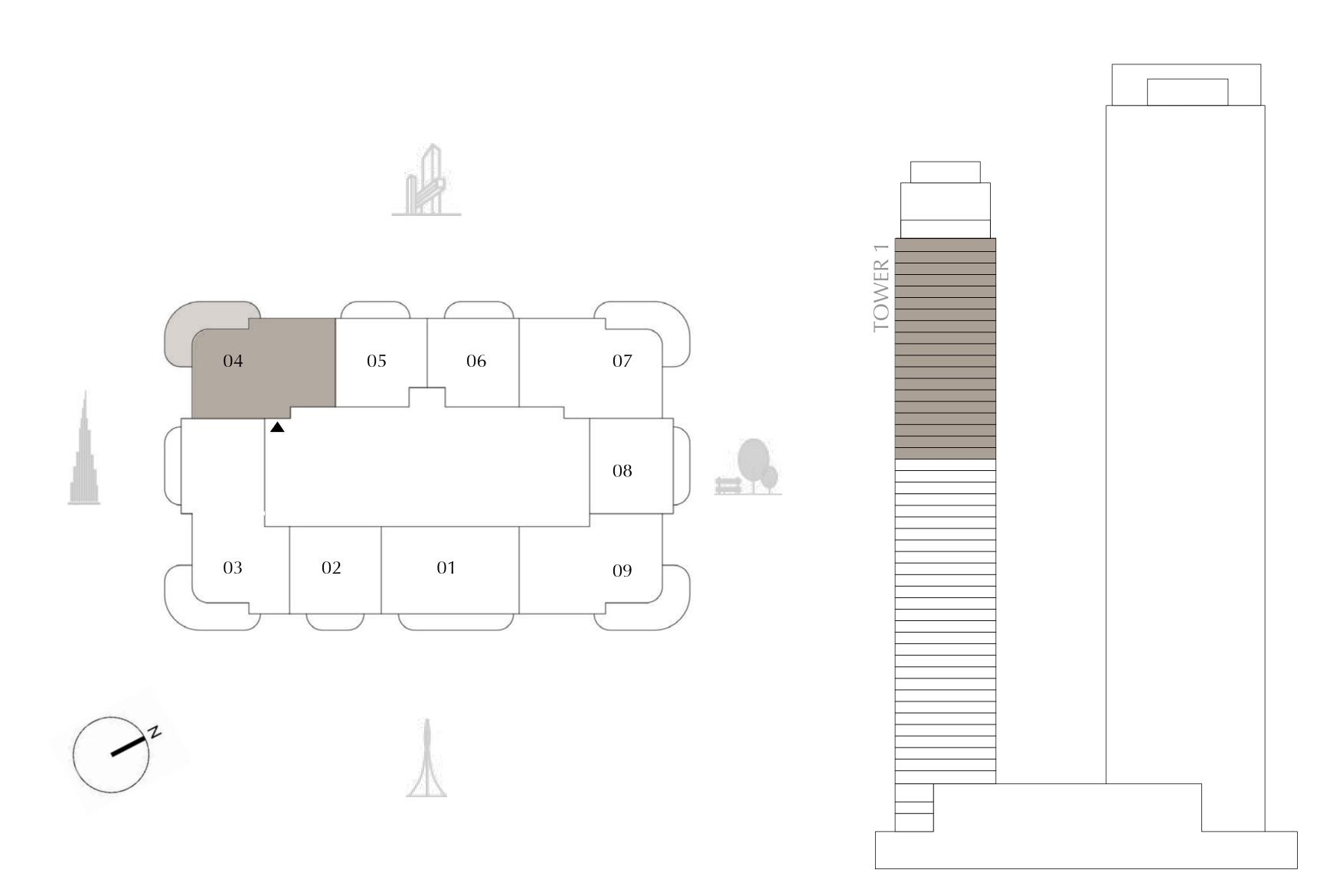
BALCONY AREA

TOTAL AREA

293.21 SQ.FT.

1,406.31 SQ.FT.

KEY PLAN



FLOOR PLAN 1. All dimensions are in imperial and metric, and measured from finish to finish excluding construction tolerances. 2. All materials, dimensions, and drawings are approximate only. 3. Information is subject to change without notice, at developer's absolute discretion. 4. Actual area may vary from the stated area. 5. Drawings not to scale. 6. All images used are for illustrative purposes only and do not represent the actual size, features, specifications, fittings, and furnishings. 7. The developer reserves the right to make revisions / alterations, at it's absolute discretion, without any liability whatsoever.



- 103.41 SQ.M.
- 27.24 SQ.M.
- 130.65 SQ.M.





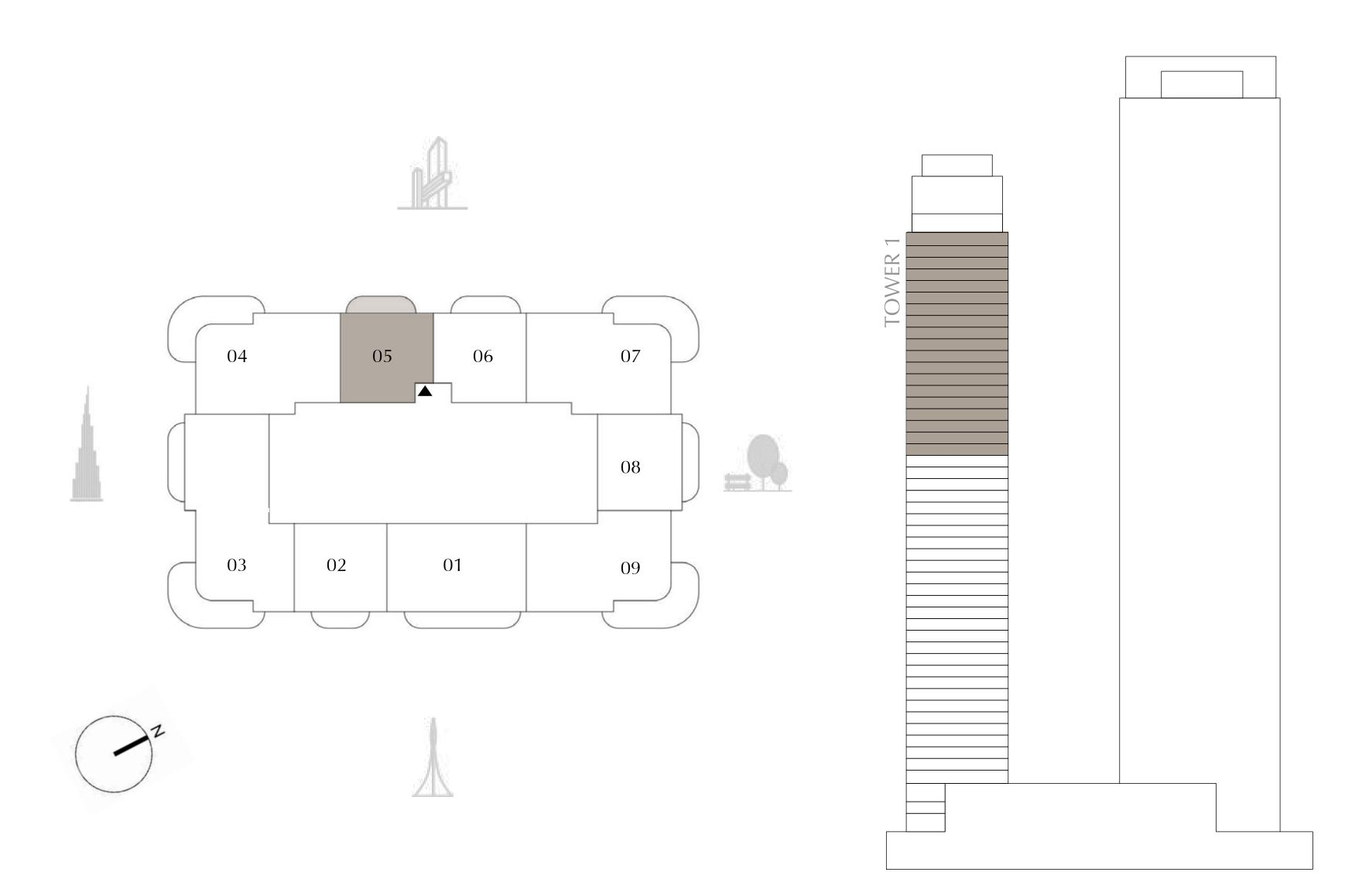
DIFC Views

TOWER 1 1 BEDROOM

LEVELS 31 - 49 UNIT 05

SUITE AREA641.53SQ.FT.BALCONY AREA94.83SQ.FT.TOTAL AREA736.36SQ.FT.

KEY PLAN




FLOOR PLAN 1. All dimensions are in imperial and metric, and measured from finish to finish excluding construction tolerances. 2. All materials, dimensions, and drawings are approximate only. 3. Information is subject to change without notice, at developer's absolute discretion. 4. Actual area may vary from the stated area. 5. Drawings not to scale. 6. All images used are for illustrative purposes only and do not represent the actual size, features, specifications, fittings, and furnishings. 7. The developer reserves the right to make revisions / alterations, at it's absolute discretion, without any liability whatsoever.

59.60 SQ.M.

8.81 SQ.M.

68.41 SQ.M.







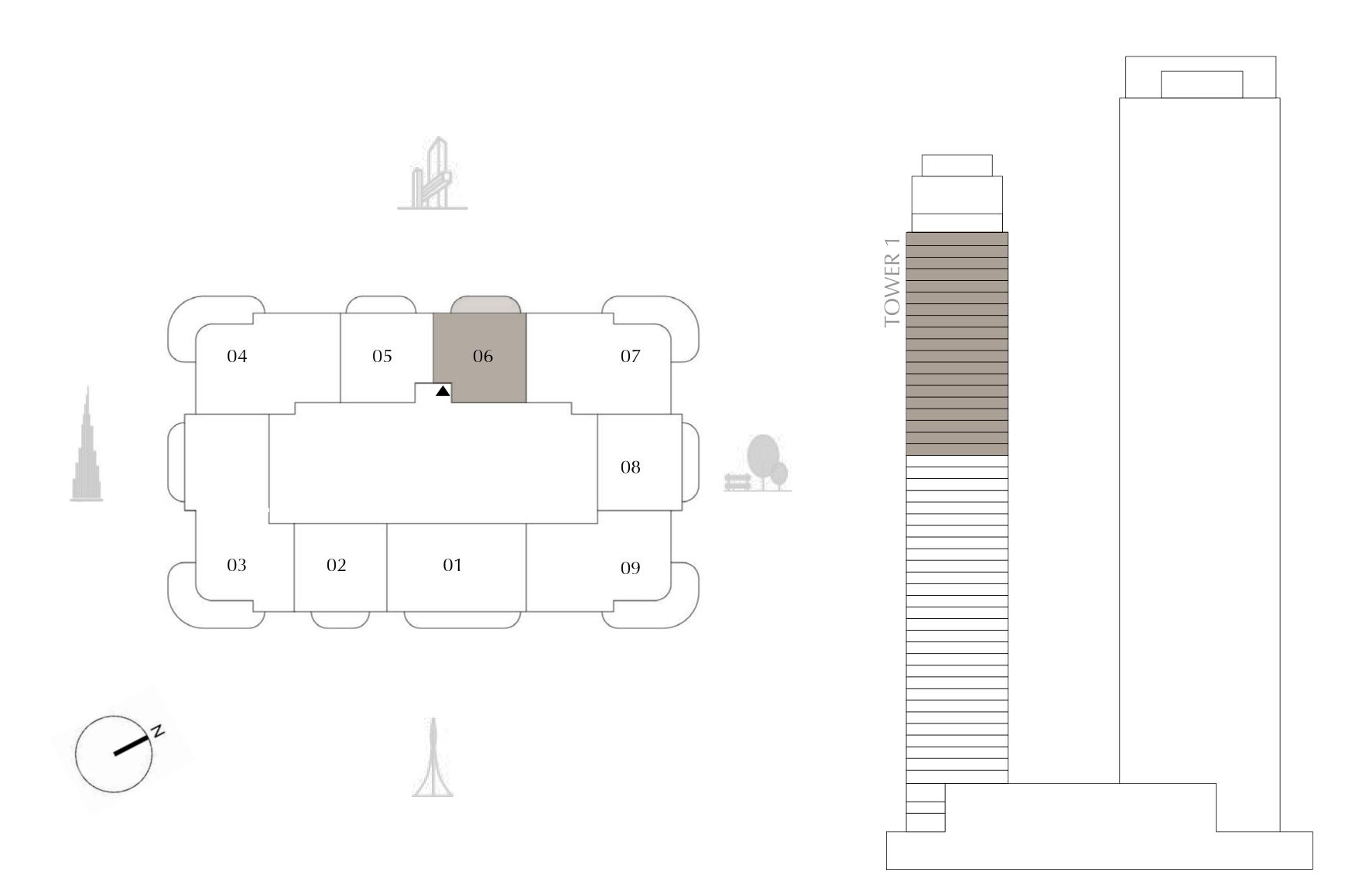
DIFC Views

TOWER 1 1 BEDROOM

LEVELS 31 - 49 UNIT 06

SUITE AREA641.53 SQ.FT.BALCONY AREA94.83 SQ.FT.TOTAL AREA736.36 SQ.FT.

KEY PLAN



FLOOR PLAN 1. All dimensions are in imperial and metric, and measured from finish to finish excluding construction tolerances. 2. All materials, dimensions, and drawings are approximate only. 3. Information is subject to change without notice, at developer's absolute discretion. 4. Actual area may vary from the stated area. 5. Drawings not to scale. 6. All images used are for illustrative purposes only and do not represent the actual size, features, specifications, fittings, and furnishings. 7. The developer reserves the right to make revisions / alterations, at it's absolute discretion, without any liability whatsoever.

59.60 SQ.M.

8.81 SQ.M.

68.41 SQ.M.







DIFC Views

TOWER 1 2 BEDROOM

LEVELS 31 - 49 UNIT 07

SUITE AREA

1,113.74 SQ.FT.

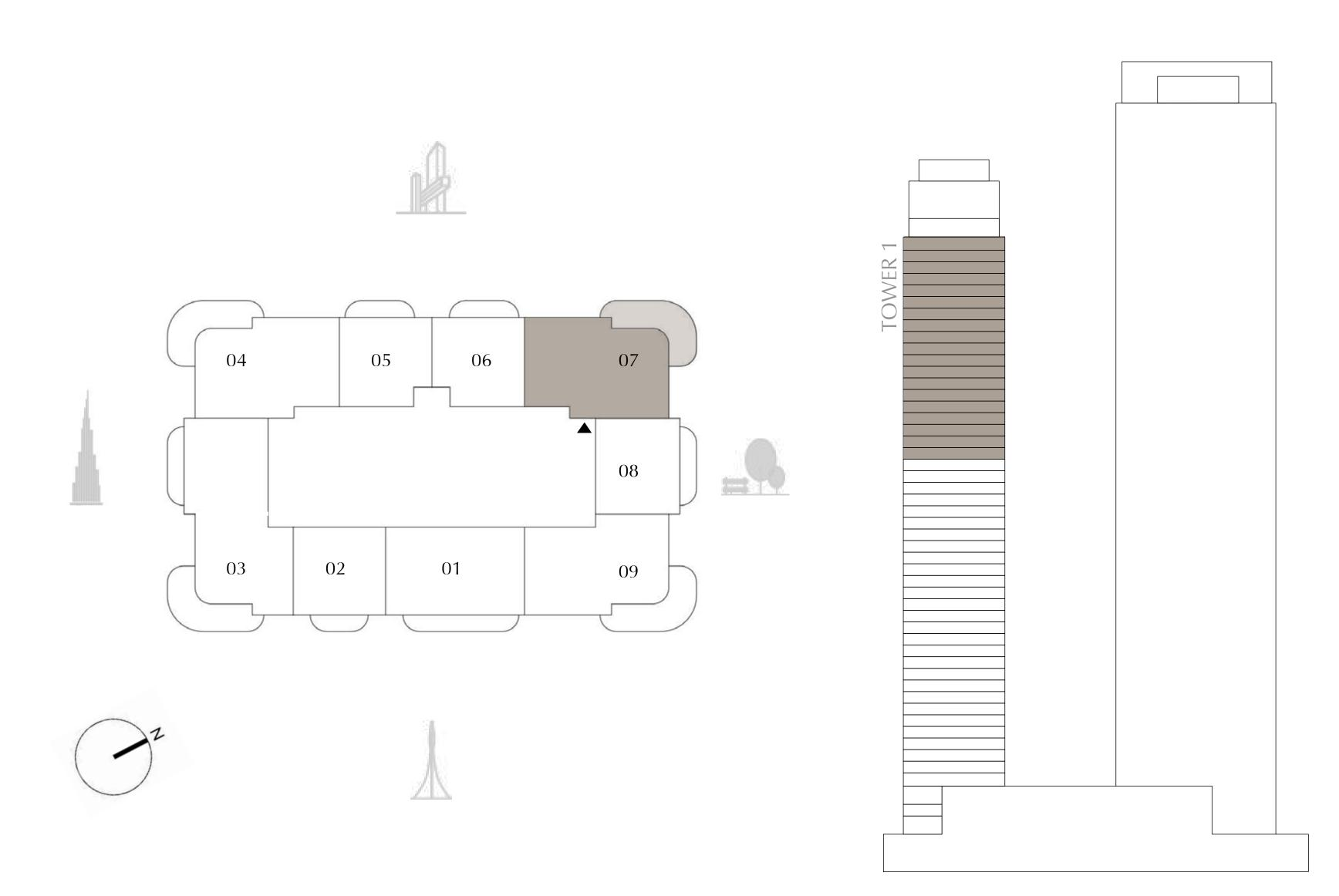
BALCONY AREA

TOTAL AREA

293.21 SQ.FT.

1,406.95 SQ.FT.

KEY PLAN



FLOOR PLAN 1. All dimensions are in imperial and metric, and measured from finish to finish excluding construction tolerances. 2. All materials, dimensions, and drawings are approximate only. 3. Information is subject to change without notice, at developer's absolute discretion. 4. Actual area may vary from the stated area. 5. Drawings not to scale. 6. All images used are for illustrative purposes only and do not represent the actual size, features, specifications, fittings, and furnishings. 7. The developer reserves the right to make revisions / alterations, at it's absolute discretion, without any liability whatsoever.

103.47 SQ.M.

27.24 SQ.M.

130.71 SQ.M.







DIFC Views

TOWER 1 1 BEDROOM

LEVELS 31 - 49 UNIT 08

SUITE AREA

BALCONY AREA

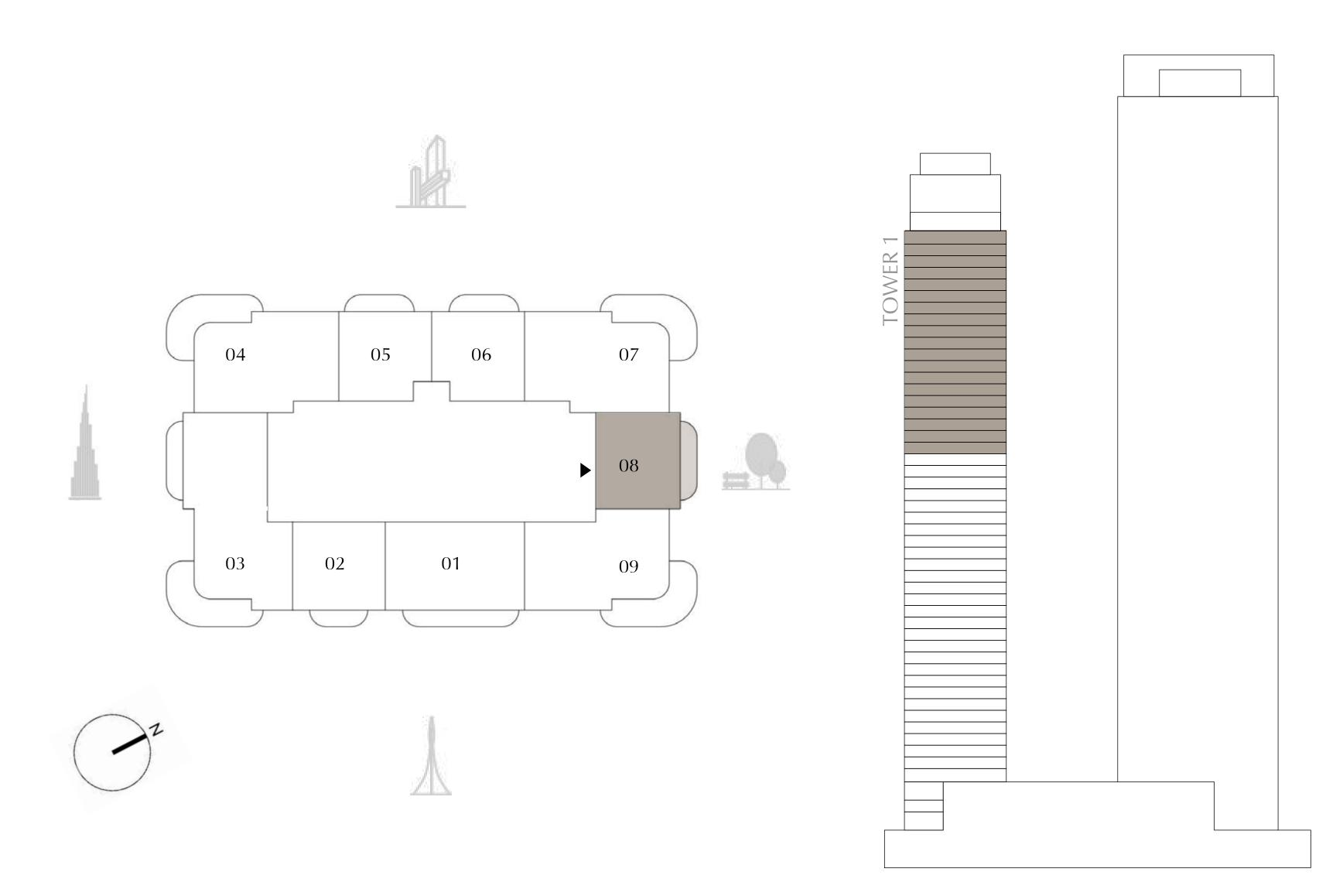
TOTAL AREA

671.88 SQ.FT.

108.50 SQ.FT.

780.38 SQ.FT.

KEY PLAN

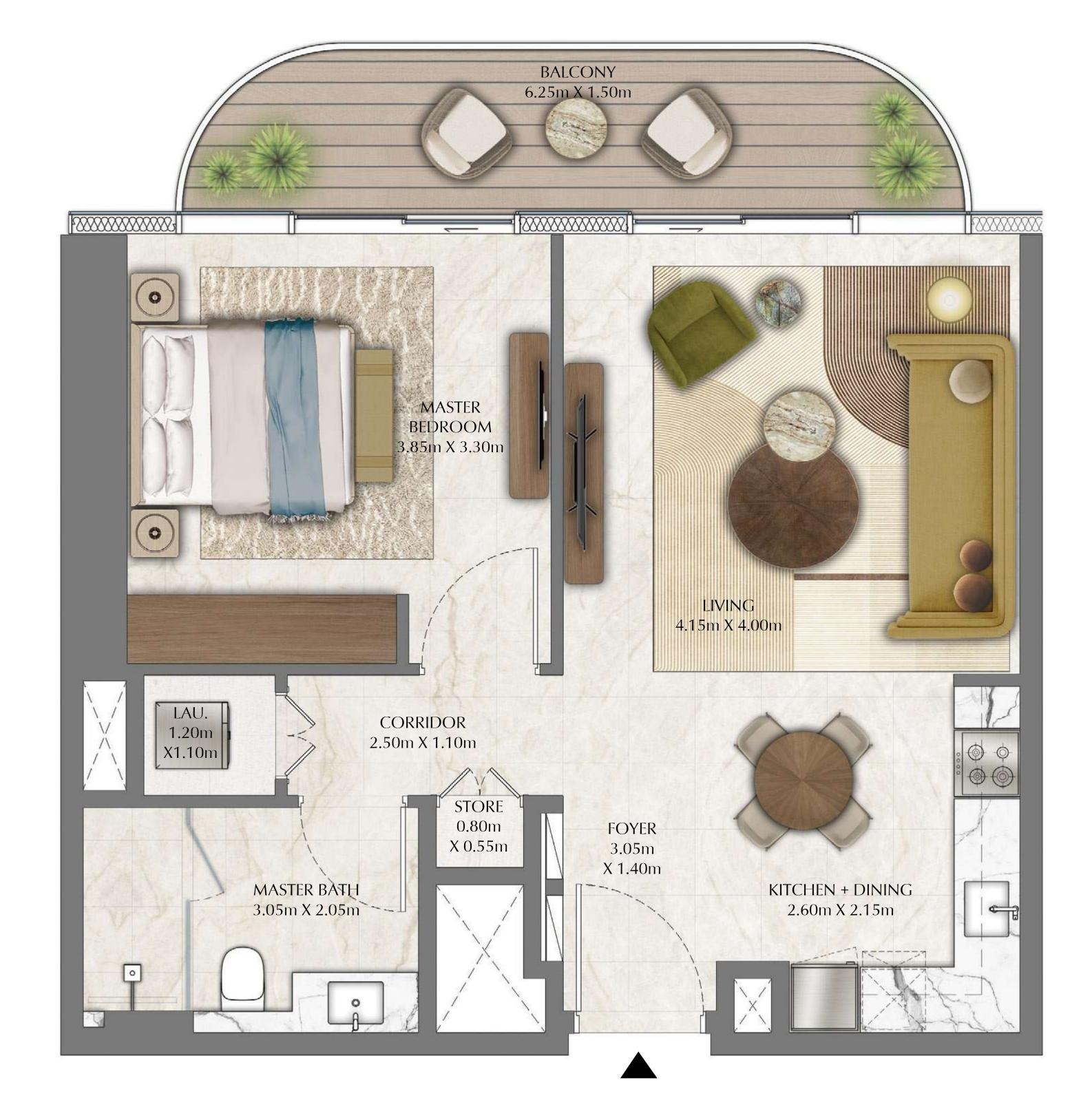


FLOOR PLAN 1. All dimensions are in imperial and metric, and measured from finish to finish excluding construction tolerances. 2. All materials, dimensions, and drawings are approximate only. 3. Information is subject to change without notice, at developer's absolute discretion. 4. Actual area may vary from the stated area. 5. Drawings not to scale. 6. All images used are for illustrative purposes only and do not represent the actual size, features, specifications, fittings, and furnishings. 7. The developer reserves the right to make revisions / alterations, at it's absolute discretion, without any liability whatsoever.

62.42 SQ.M.

10.08 SQ.M.

72.50 SQ.M.







DIFC Views

TOWER 1 2 BEDROOM

LEVELS 31 - 49 UNIT 09

SUITE AREA

1,096.41 SQ.FT.

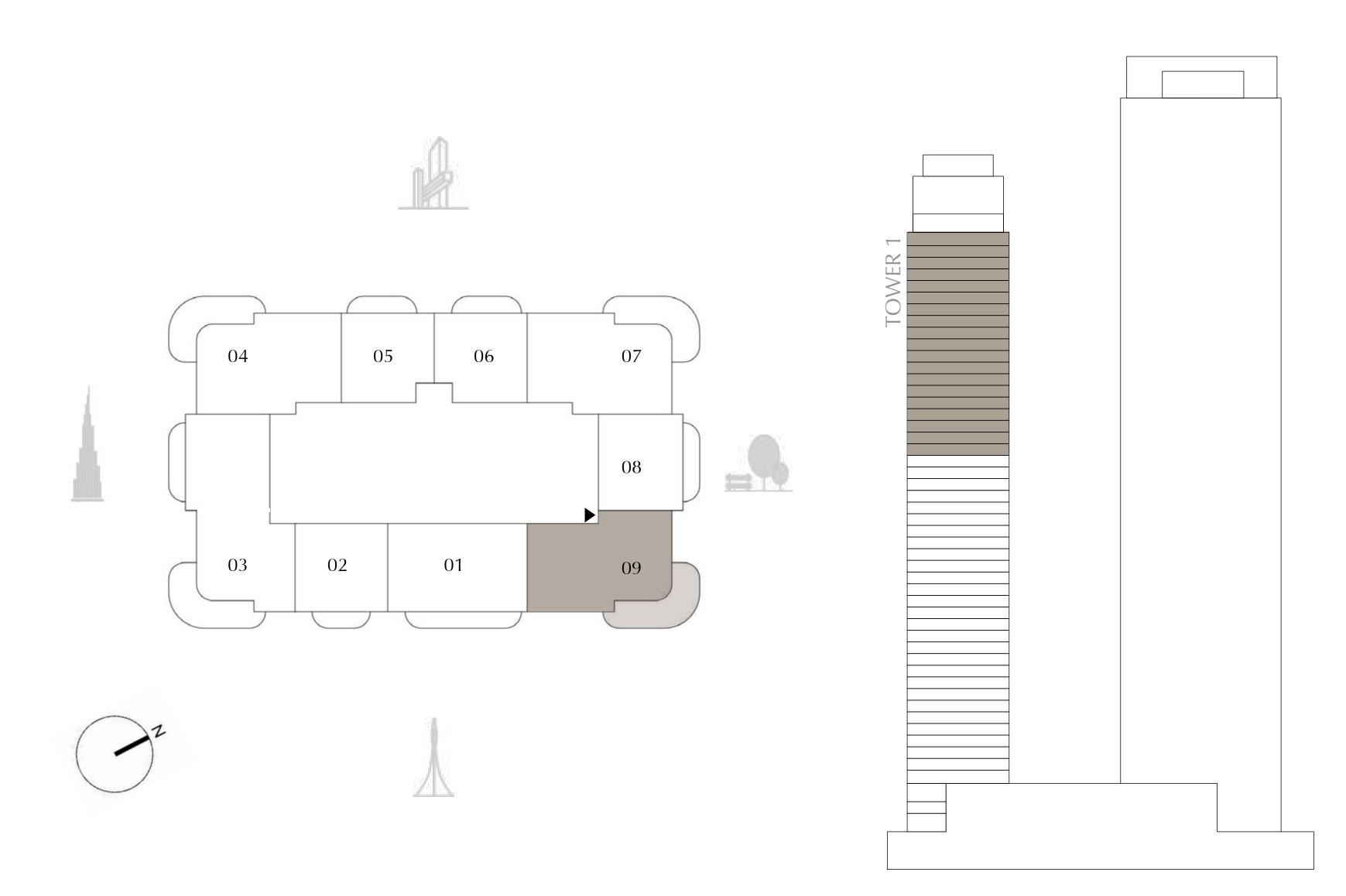
BALCONY AREA

TOTAL AREA

1,389.62 SQ.FT.

293.21 SQ.FT.

KEY PLAN



FLOOR PLAN 1. All dimensions are in imperial and metric, and measured from finish to finish excluding construction tolerances. 2. All materials, dimensions, and drawings are approximate only. 3. Information is subject to change without notice, at developer's absolute discretion. 4. Actual area may vary from the stated area. 5. Drawings not to scale. 6. All images used are for illustrative purposes only and do not represent the actual size, features, specifications, fittings, and furnishings. 7. The developer reserves the right to make revisions / alterations, at it's absolute discretion, without any liability whatsoever.

101.86 SQ.M.

27.24 SQ.M.

129.10 SQ.M.



